



Betacam SX Family







REMCAM

BETACAM SX — A DIGITAL SYSTEM FOR MAINSTREAM PROGRAM PRODUCTION

Since the introduction of the very first models, each line of the Betacam[®] series has set revolutionary milestones due to the excellent picture performance and high reliability made possible by the adoption of a consistent half-inch platform. Now often referred to as the international standard for use in both the field and in the studio production, Betacam VTRs and camcorders have been in service worldwide in almost every programming application. Today, the Betacam series is offered in a variety of flavors to suit the even more demanding needs of its users in terms of operating cost, performance and application.

The Betacam SX series has been developed as the 'digital workhorse' for day-to-day ENG, EFP and general post-production applications. It adopts an MPEG-2 4:2:2 Profile@ML based compression algorithm to deliver the excellent picture quality of 8-bit, 4:2:2 digital recording at a bit rate optimized for higher robustness and lower running cost.

From the very outset, the Betacam SX series had been established to cover the entire production chain. In pursuit of this goal, the Betacam SX series thus offers a variety of camcorders, choices of editing recorders and players, and portable recorders as well as the capability to integrate into Flexicart[™] and LMS systems. Its unique 'legacy playback' capability of analog Betacam/Betacam SP[®] tapes protects past archives, and for mixed format operations, the system allows seamless migration with MPEG IMX[™] MPEG-2 based systems.

The Betacam SX series is certainly the choice where operational costs, hardware reliability and image quality are priorities.

BETACAM SX HIGHLIGHTS

- MPEG-2 4:2:2P@ML Compliant
- Lower Tape Running Costs
- Low Maintenance Costs
- Full Product Line-up
- Compatibility with Analog Betacam and Betacam SP formats
- Powerful Editing Features including Pre-read

- 194 Minutes Record Duration with an L cassette, and 62 Minutes with an S cassette
- Four-channel Uncompressed Digital Audio
- SDTI-CP Output*
- 507 (NTSC)/608 (PAL) Lines per Frame
- 4:2:2 Digital Component Picture Quality

*Available on DNW-A75/A75P/75/75P/A65/A65P. Requires the optional BKNW-124 SDTI-CP Output Board. SDTI-CP (Serial Data Transport Interface-Content Package) is defined as SMPTE 326M.



Index

BETACAM SX FORMAT 4
PRODUCT LINE-UP 6
Acquisition
DNW-7/9WS/90/90WS7
Studio VTRs
DNW-A758
DNW-758
DNW-A65

BKNW-124.						9

Portable Recorders

DNW-A25WS 10)
BKNW-2610)
DNW-A28	1

Compact Player

J-1 1	1
OPTIONAL ACCESSORIES 12	2
SPECIFICATIONS1	3

*Unless otherwise noted, all references to specific models refer to both NTSC and PAL versions (except for the J-1 model). (i.e., DNW-A75 refers to the DNW-A75 and the DNW-A75P)

BETACAM SX FORMAT

The Betacam SX format represents the latest generation of Betacam technology, drawing on the long experience of Sony in serving the ever-changing real-world needs of the broadcast and production industry. It combines efficient MPEG-2 compliant data compression, the latest advances in digital processing and the proven performance of 1/2-inch digital technology.

Broadcast Picture Quality with MPEG-2 4:2:2P@ML

The Betacam SX format records 8-bit, 4:2:2 component digital signals using an advanced compression algorithm. Even with the relatively low bit rate of 18 Mb/s, Betacam SX recordings maintain high-quality images from first generation through multi-generation editing. Betacam SX picture quality exceeds that of Betacam SP, and preserves 507(NTSC)/608(PAL) active lines per frame, including vertical blanking signal information. The Betacam SX recording format yields superior picture quality, with excellent luminance detail and improved color resolution. The 4:2:2 sampling structure maintains the chrominance information necessary for editing and special effects – and stands up to the post-production needs of mainstream program production.

Four Channels of Digital Audio

The Betacam SX format records four channels of 16-bit 48 kHz digital audio. Each audio track is recorded uncompressed and can be edited independently of video or any other audio track.

Playback Compatibility with Analog Betacam and Betacam SP

Betacam SX equipment maintains playback compatibility with current analog systems. This analog compatibility provides a logical, cost-efficient migration path to a digital environment.

Analog Playback Capability

The Betacam SX format utilizes the same 1/2-inch tape width and cassette shell as Betacam and Betacam SP tapes. Selected Betacam SX decks can playback Betacam and Betacam SP tapes for easy integration of analog material into your digital Betacam SX edit.

A Choice of Recording Media

Current BCT-MA and UVW-T series Betacam SP metal particle tapes can be used for Betacam SX recording, assuring wide availability of recording media. For superior digital performance at reduced cost, BCT-SXA cassettes have been developed for Betacam SX recording.

The Cost Efficiencies of Betacam SX

The Betacam SX format delivers all the benefits of highquality digital performance – and achieves significant long-term savings in both media and hardware costs.

Lower Tape Running Costs

The Betacam SX format record times greatly exceed those of Betacam SP recordings. Up to 62 minutes of material can be recorded onto a small cassette, with up to 194 minutes on a large cassette. Compared to conventional Betacam SP tapes, the tape consumption of Betacam SX equipment is reduced by almost onehalf – which means that acquisition and archival costs can be significantly reduced, while superior picture quality is maintained.

Reduced Maintenance Costs

Betacam SX equipment utilizes an Automatic Alignment system that optimizes the recording and reproduction of digital data. Automatic RF equalizers optimize the gain and phase of off-tape RF signals. These automatic systems minimize the need for timeconsuming manual equalization and servo system adjustments, significantly reducing equipment down-time.

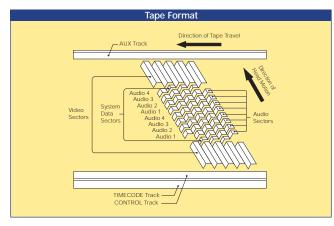
Robust Tape Format

Two key elements contribute to the extremely robust characteristics of the Betacam SX format. The Powerful Error Correction Coding (ECC) provides an extremely high data-to-parity redundancy, correcting almost any off-tape error resulting from tape burst errors. Furthermore, a logical and sophisticated error concealment scheme is activated should any errors remain after the ECC process.

The Betacam SX format provides virtually dropout free performance even in the harshest operational environments.

Betacam SX Format

General	
Tape width:	12.65 mm (1/2 inch)
Tape material:	Metal particle tape
Recording/playing time:	Max. 194 min with L cassette
	Max. 62 min with S cassette
Tape speed:	59.515 mm/s (525 mode)
	59.575 mm/s (625 mode)
Track pitch:	32 µm
Tracks per GOP (2 frames):	10 (525/60), 12 (625/50)
Longitudinal tracks:	Time code/Control/Aux
Video ancillary data:	1 line/field
Extension data:	20 bytes/frame
Video	
Compression	MPEG-2 4:2:2 Profile@Main Level
Bit rate:	18 Mb/s
Active lines per frame:	507(525/60)/608(625/50) lines
Sampling frequency:	Y:13.5 MHz, R-Y/B-Y: 6.75 MHz
Quantization:	8 bits/sample
Audio	
Compression:	None
Sampling frequency:	48 kHz
Quantization:	16 bits/sample
Channels:	4



Analog and Digital Interfaces

Betacam SX products provide both analog and digital interfaces, allowing easy integration into existing systems in the studio and in the field. This includes analog composite and component video, SDI for serial digital video with embedded digital audio, and individual analog and digital AES/EBU audio inputs and outputs. SDTI-CP is also available as an option.

Convenient Shot Mark System

A significant feature of the Betacam SX series is the Shot Mark system, providing a method for qualitative decisions made in the Betacam SX camcorder to be utilized during logging and editing processes.

Betacam SX camcorders allow recording of Shot Marks that can be used to identify good takes simply by pressing the RETURN button during recording. These marks are recorded onto the tape, and can later be detected by Betacam SX VTRs in editing. The camcorder is also capable of automatically recording REC Start Marks each time the VTR Start button is pressed. Other shooting information such as date, time, shot ID and cassette number can also be recorded automatically or manually. After recording, the tape is loaded into a Betacam SX VTR where it is scanned and the recorded marks are detected. A list indicating the mark numbers and time codes is generated for display on a video monitor or a built-in LCD screen (DNW-A25WS). Operators can easily cue-up to each mark using this list. Betacam SX VTRs can also read the shooting information recorded on the tape. Shot marks can also be imported to a PC* running the optional Sony JZ-1 Video Logging Software to establish a highly efficient logging system. The JZ-1 software provides an easy-to-use GUI to efficiently log and/or create a storyboard from source materials. It displays the Shot Marks and their associated time codes together with a representative still picture (Stamp Picture). Comments explaining details of each scene can also be added.

*A video capture card must be installed in the PC.

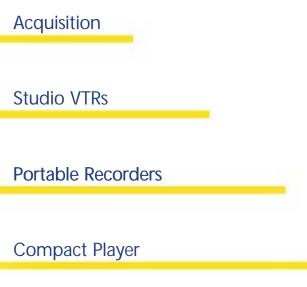


JZ-1 GUI



A WIDE RANGE OF PRODUCT LINE-UP

The Sony Betacam SX product line-up answers the needs of both field and studio operations. Its versatile interfaces and analog compatibility with Betacam and Betacam SP formats make this new digital system easy to integrate into current analog installations. Upgrading to digital can be accomplished step by step, at a pace that suits the needs and budgets of the user. With the Betacam SX format approach, new equipment can be added as required without compromising overall system functionality. And when migration to an all-digital environment is complete, a Sony Betacam SX system achieves all the benefits that digital technology can offer: broadcast picture and sound quality, increased production speed and significant economical media usage for both acquisition and storage.



Acquisition

DNW-7/9WS/90/90WS DNW-7P/9WSP/90P/90WSP

Digital Camcorder



The Sony Betacam SX camcorders provide the advantages of digital acquisition with compact one-piece designs. All camcorders combine operating simplicity, rugged design, and compact, lightweight portability. Smaller in size and weight than analog 1/2-inch models, these camcorders incorporate color video playback capability without an external adaptor. They also incorporate many useful features, including an optional Slot-in Wireless Microphone Receiver and an Internal Light System. This all-in-one design reduces the total package weight for crews in the field. Betacam SX camcorders provide another important feature: the ability to record Shot Marks and REC Start Marks. Identifying these recorded segments during the edit process allows editors to get started faster - and save time by selecting only these selected scenes. The Betacam SX camcorder family offers four models. The DNW-7 is equipped with 2/3-inch type 400K (NTSC)/ 470K (PAL) Power HAD[™] IT CCDs while the DNW-90 adopts 2/3-inch type 520K (NTSC)/620K (PAL) Power HAD FIT CCDs. Furthermore, the DNW-90WS and DNW-9WS are switchable between 16:9 and 4:3 aspect ratios. The DNW-90WS is equipped with the 2/3-inch 520K (NTSC)/620K (PAL) Power HAD FIT widescreen CCDs and the DNW-9WS is the IT model. All models employ digital processing in the camera section and component digital recording in the VTR section.

Features

- Compact and lightweight design: approximately 6 kg (13 lb 3 oz) including battery, tape and lens
- A fully charged BP-L90A Lithium-ion Battery or BP-M100 Nickel Metal Hydride Battery gives approximately 180 minutes of continuous operating time (in the case of the DNW-7)
- Up to 62 minutes recording using an S-cassette
- Variable speed electronic shutter for shooting highspeed moving objects
- TruEye[™] process
- DynaLatitude[™] process
- Auto Tracing White balance (ATW)

- Slot-in Wireless Microphone Receiver (option)
- Power connection for optional camera lighting unit, controlled by the REC start/stop button
- Viewfinder: the DNW-7 and DNW-90 are equipped with a 1.5-inch* type monochrome viewfinder. The DNW-9WS and 90WS comes with a wide 2-inch* type monochrome viewfinder
- Optional Camera Adaptors: CA-701 for four-channel audio input and SDI output, CA-702 for external SDI input and 26-pin connection with portable VTRs, and CA-755/755P for use with Camera Control Unit (CCU-550A/550AP)

*Viewable area measured diagonally.

Studio VTRs

DNW-A75/75 DNW-A75P/75P

Editing Recorder



The DNW-A75 and DNW-75 offer a wide range of features, including frame-accurate video/audio insert editing, variable speed playback, Shot Mark support and optional SDTI-CP (Serial Digital Transport Interface – Content Package) output. They are ideally suited for

Features

- ±0 frame insert/assemble editing
- · Preread editing capability
- Variable speed control from -1 to +2 times with noiseless video and digital sound (Betacam SX)
- Betacam/Betacam SP playback capability (DNW-A75 only)
- Dynamic Tracking[™] playback from –1 to +3 times (Betacam/Betacam SP, DNW-A75 only)
- DMC (Dynamic Motion Control) function
- · Shot Mark handling
- 525/60, 625/50 switchable operation

many aspects of linear operations such as machine-tomachine, and A/B roll editing, to installation in a Flexicart or LMS multi-cassette system. The DNW-A75 additionally offers the capability to playback analog Betacam/Betacam SP recordings.

- Versatile interfaces including composite, component and SDI inputs/outputs, analog and AES/EBU inputs/outputs for four-channel audio and output for two-channel audio monitoring as standard, and SDTI-CP* output as option
- High-speed color picture search: ±78 times normal playback speed (Betacam SX)
- Long recording and playback time of 194 minutes using an L cassette and 62 minutes on an S cassette
- * SDTI-CP output requires the optional BKNW-124 board (see page 9).

DNW-A65 DNW-A65P Editing Player



The DNW-A65 player offers a wide range of features, including DMC (Dynamic Motion Control), Freeze function, 525/625 operation, variable speed playback, Shot Mark support, and an optional SDTI-CP (Serial Data Transport Interface-Content Package) output. It is ideally

Features

- Betacam/Betacam SP playback capability with variable speed from -1 to +3 times
- Variable speed control from -1 to +2 times with noiseless video and digital sound (Betacam SX)
- DMC (Dynamic Motion Control) function
- Shot Mark handling
- 525/60, 625/50 switchable operation

suited for many aspects of linear operations such as machine-to-machine, A/B roll editing feeder. The DNW-A65 can be installed in a Flexicart or LMS multicassette system. The DNW-A65 also provides the capability to playback analog Betacam/Betacam SP recordings.

- Versatile interfaces including composite, component and SDI outputs, analog and AES/EBU outputs for four-channel audio and output for two-channel audio monitoring as standard, and SDTI-CP* output as an option
- High-speed color picture search: ±78 times normal playback speed (Betacam SX)
- Long playback time for 194 minutes using an L cassette and 62 minutes using an S cassette

*Requires the optional BKNW-124 SDTI-CP Output Board.

SDTI-CP Option: BKNW-124

Designed for Betacam SX Studio VTRs



Users of Betacam SX Studio VTRs now have a powerful choice: perform the entire edit within the 18 Mb/s Betacam SX environment, or playback material into the 50 Mb/s MPEG IMX I-frame only system for subsequent post production. The BKNW-124 can be fitted into the DNW-A75/75/A65 to provide a high quality MPEG-2 4:2:2P@ML I-frame output via the SDTI-CP (Serial Data Transport Interface-Content Package). Material from Betacam SX cassettes can be transcoded to 50 Mb/s and output at up to twice normal playback speed into the growing number of MPEG IMX systems and third party nonlinear devices that operate using intra-frame recording. Material from Betacam and Betacam SP tapes (in DNW-A75 and DNW-A65 VTRs) can also be encoded to 50 Mb/s MPEG 4:2:2P@ML I-frame data and output at normal playback speed.

Portable Recorders and Compact Player

DNW-A25WS DNW-A25WSP

Digital Portable Editing Recorder



Features

- · Compact and lightweight design
- Provides recording and playback time of 62 minutes using an S cassette
- Analog Betacam/Betacam SP playback capability
- Battery operation (attaching a Sony BP-L60A/L90A/ M50/M100 battery) or AC power operation with an AC-DN2B AC Power Unit
- Built-in 6.4-inch* type LCD screen for main video display
- Display of 16:9 and 4:3 aspect ratio picture (three modes provided: Letter Box, Edge Crop, Squeeze)
- Bright VDF (Vacuum Fluorescent Device) screen for sub-menu display

The DNW-A25WS Digital Editing Recorder is designed to be compact and lightweight. The recorder provides editing functions including ±0 frame accurate editing, variable speed search and versatile interfaces, and Betacam/Betacam SP playback capability. It is also capable of displaying both 16:9 and 4:3 aspect ratios on its LCD screen without picture squeezing. Two DNW-A25WS units can be easily docked together, forming a compact dual-deck laptop editor. The recorder

can also be combined with a DSR-70A DVCAM[™] Portable Recorder, allowing DVCAM-to-Betacam SX format editing in a single package.

A single DNW-A25 can be used as a feeder or an editing recorder in an editing system.

The DNW-A25WS is ideal for field editing.

- · Shot Mark and Shot Data handling
- Four channels of 16-bit/48 kHz digital audio
- 525/60, 625/50 switchable for international operation
- High speed color picture search: ±24 times normal playback speed
- SDI input/output
- Analog composite video input and two outputs, twochannel analog audio input and output and twochannel monitor outputs
- Sony 9-pin remote control interface

*Viewable area measured diagonally.


Notice: Liquid Crystal Display Panel. The liquid crystal display fitted to this recorder is manufactured with high precision technology, giving a functioning pixel ration of at least 99.99%. Thus a very small proportion of its pixels (at most 0.01%) may be "stuck", constantly off. In addition, over a long period of use, because of the physical characteristics of the liquid crystal display, such "stuck" pixels may appear spontaneously. These problems have been kept to the absolute minimum, but are an unavoidable characteristic of liquid crystal technology.

BKNW-26: 16:9 Upgrade Option

Designed for the Existing DNW-A25/A220/A225 Models

The BKNW-26 Upgrade Kit is available to add 16:9 wide-screen monitoring capability to existing Betacam SX DNW-A25 portable recorders and DNW-A220/A225 portable editors. This upgrade allows your current models to fulfill the requirements of both 16:9 and 4:3 production.

*Two BKNW-26 kits are required to upgrade the DNW-A220 and DNW-A225 models. 'Edge Crop' mode is not available.



A software upgrade by an authorized Sony service center may also be required with the installation of this kit, depending on the existing software version of the unit involved. Please contact your local authorized service center for information and labor charges.

DNW-A28 DNW-A28P

Portable Editing Recorder



Features

- Compact design for use in a limited space such as an OB van
- Provides recording and playback time of 62 minutes using an S cassette
- Analog Betacam/Betacam SP playback capability
- SDI/analog composite video input/output
- Sliding Key Panel
- Small Jog Dial

The DNW-A28 Portable Editing Recorder is designed to be compact and lightweight. Its half-rack size makes it convenient for very space limited environments such in OB vans. Features of the DNW-A28 include Slide Key Panel, Recording and Playback Volume Priority Switching function, Manual Editing function, 525/625 switchable operation, analog Betacam/Betacam SP playback capability, sequential recording with two DNW-A28s, Shot Mark support, and reading Shot Data function. The DNW-A28 can also record four-channel audio inputs.

- Manual Editing function
- Shot Mark, REC Start and Virtual Shot Marks
- Reading Shot Data function
- 525/625 switchable for international operation
- Continuous recording with two DNW-A28s
- Sony 9-pin remote control interface

J-1

Compact Player (J-1/901 with analog component output capability and J-1/902 with SDI output capability)

The J-1 is the smallest ever of Betacam-family players. The design concept of the J-series was for affordable, compact office viewers to be used by producers, journalists and production staff. The J-1 can playback Betacam, Betacam SP and Betacam SX S cassettes and L cassettes. At the same time, they also have all the features required for viewing and logging, and – although not designed for editing applications, or on-air use – ideal for source feeding to servers or nonlinear editing systems.

Features

- Extremely compact: 307 x 100 x 397 mm (12 1/8 x 4 x 15 3/4 inches) in size and just 7 kg (15 lb 7 oz)
- J-1/901 has composite and component analog video outputs
- J-1/902 has composite analog and SDI video outputs
- Playback of Betacam, Betacam SP and Betacam SX cassettes
- Playback of S cassettes and L cassettes
- Jog/Shuttle dial with x35 maximum color picture search for Betacam SX cassettes
- 525/625 switchable for international operation

The J-1 has choices of two models: the J-1/901 provides composite and component analog video outputs, while the J-1/902 provides a composite analog and SDI output. The J-1 player has a Jog/Shuttle dial, 525/625 switchable versatility, simple remote control capability via RS-422A and audio meters – all packed into their compact size.



- Monitor output of two audio channels (selectable on front panel)
- Audio meters for display of two selected channels of audio
- Equipped with industry-standard RS-422A control interface for remote feeding into servers and non linear editing systems
- Four-channel digital audio output via SDI output (in the case of the J-1/902)
- Shot Mark handling when used with Betacam SX cassettes

Optional Accessories



Control Panel Case



Control Panel Extension Kit BKNW-122



SDTI-CP Output Board BKNW-124



16:9 LCD Kit **BKNW-26**



Docking Kit BKNW-225



Rack Mount Kit **RMM-111**



Remote Controller

BVR-3

Betacam SX Video Cassette (Small) BCT-12SXA/22SXA/ 32SXA/62SXA



Betacam SX Video Cassette (Large) BCT-64SXLA/94SXLA/ 124SXLA/184SXLA/194SXLA



Cleaning Cassette



Carrying Case (Hard)



Remote Cable RCC-5G/10G/30G



Rechargeable Lithium-ion Battery BP-L60A/L90A



Video Process Controller

BVR-50

Rechargeable Nickel Metal Hydride Battery BP-M50/M100



Battery Charger BC-L120



Dynamic Motion Controller DTR-3000

Battery Charger BC-M50



AC Adaptor AC-550/550CE



AC Adaptor AC-DN2B



Carrying Case (for Camcorder)



Slot-in Wireless Receiver



Remote Controller



Dual Diversity Wireless Receiver* *An optional mounting bracket is required.



Camera Control Unit



Return Video Selector



Camera Adaptor CA-701







Viewfinder Rotation Bracket **BKW-401**



Camera Adaptor CA-755/755P

Specifications

General with the second part of the second part			DNW-7/7P	DNW-9WS/9WSP 16:9 MODE 4:3 MODE	DNW-90/90P	DNW-90WS/90WSP 16:9 MODE 4:3 MODE					
Operating mem Apport 18 B and (c 0 B) Apport 28 B and (c 0 B) Operating invention 29 W 35 W 32 W </td <td></td> <td></td> <td></td> <td></td> <td></td> <td></td>											
Start nglamments DC 12 V-3 (V-10 V) U Q2 strange concreasing/from 20 W 31 W 32 W<											
Source comparison 29 W 31.5 W 31.6 W 32 A Developing intergence											
along information			29 W			32 W					
standay 75 to 55% (notice transity) Approx. 100 (NSI)					32 °F to +104 °F)						
Continuoso operating time Web ALGA Approx 100 (NTSC)/125 (RM) min Approx 100 (NTSC)/125 (RM) min <td></td> <td></td> <td></td> <td></td> <td></td> <td></td>											
Web BF-UOA Approx. 146 (N152)/02 (N2) (N1 Pa) prox. 146 (N152)/02 (N2) (N1 Pa) prox. 146 (N15 SM1 Pa) prox. 146 (N152) (N1 Pa) prox. 146 (N152)/02 (N1 Pa) prox. 146 (N152) Mail (C1 P1/25M6 (np) Approx. 146 (N152)/02 (N1 Pa) prox. 146 (N152)/02 (N1 Pa) prox. 146 (N152)/02 (N1 Pa) prox. 146 (N1 Pa) Pa) Pa) prox. 146 (N1 Pa)		11/11 00 1 (04									
Signal multipuis Genical veloo input BBC (01) 10 (bp., 17:5.0 BBC (01) 10 (bp., 17:5.0 Signal multipuis Mile contruct BBC (01) 10 (bp., 17:5.0 BBC (01) 10 (bp., 17	Continuous operating time					Approx. 105 (NTSC)/120 (PAL) mi Approx. 160 (NTSC)/185 (PAL) mi					
Hime code input Image of the code input Image of the code input input incidence han in produce. Same set in a day in the code input input incidence han input i	Signal inputs		Approx. 165 (N13C)/205 (PAL) 11111			Approx. 160 (N13C)/165 (PAL) 111					
Auto CCH-12/DMC input XLR-3-11 type: 102, -02 dB/u-1 dB/u topics Intervalue Signal Guipuid BNC (01) Tupe: 10, 50, 70, 50, 70, 50, 70, 50, 70, 70, 70, 70, 70, 70, 70, 70, 70, 7	Signal inputs										
Instruction INPE C(N): 1.0 Yep, 75.0 spc registree Other input/output INPE C(N): 1.0 Yep, 75.0 spc registree Other input/output INPE C(N): 1.0 Yep, 75.0 spc registree Other input/output INPE C(N): 1.0 Yep, 75.0 spc registree Other input/output INPE Profile Differ input/output IN			X			ed					
Hime code studual HIME (C) 11 to type, 75 to " Laprone Minisgian Driver inputs/outputs Xet 6 support Bennels 2-pin Light 2-pin Differ inputs/outputs Bennels Bennels 2-pin Light 2-pin Bennels 2-pin Bennels Bennels Bennels Approx 5 minish (MC) (SS SS SS SS Minish (ML) Bennels Bennels	Signal outputs										
Bighton Minipak Audo cuiput XR Fpin mik (stree) Light 12 pin Dim inputs/outputs 2 pin Ch TV mik. 30 W Dim inputs/outputs 2 pin Ch TV mik. 30 W Dim inputs/outputs 4 pin (Ch TV mik. 30 W Dim inputs/outputs 4 pin (Ch TV mik. 30 W Dim inputs/outputs Balaxan SX Screentil Balaxan SX Residen Balaxan SX Screentil Balaxan SX Residen Approx.5 mik (Streentil) Residen Approx.5 mik (Streentil) Residentil Balaxan SX castels Screentil Balaxan SX castels Screentil Screentil Residentil Screentil Screentil Screentil											
Audio output XRE 5-pin rate (deno) Differ Imputs/outputs Lefts 2.pin Minne 2.pin 6.pin Differ Imputs/outputs Differ Imputs 2.pin Differ Imputs/outputs Second planet 5.pin Sampling Trequency Call Planet 5.pin Differ Imputs/outputs Second planet <t< td=""><td></td><td></td><td></td><td></td><td></td><td></td></t<>											
Differ Input/Sociptud: Loss 12 pin Remote 2 pin 2 pin <td></td> <td></td> <td colspan="9"></td>											
Benote	Other inputs/outputs										
DC DC <thdc< th=""> DC DC DC<!--</td--><td></td><td></td><td></td><td></td><td></td><td></td></thdc<>											
DC output 4-pin for wriekes microphene receively. DC 12 V General 99 15 mm microphene receively. DC 12 V General 99 15 mm microphene receively. DC 12 V Figural Schedung Unit 99 15 mm microphene receively. DC 12 V Figural Schedung Unit 99 15 mm microphene receively. DC 12 V Figural Schedung Unit Mark 22 microphene microphene receively. DC 12 V Figural Schedung Unit Mark 22 microphene microphene receively. DC 12 V Sampling Figura V- Song Mark 22 microphene microphene receively. DC 12 V Sampling Figura V- Song Mark 20 microphene receively. DC 12 V Sampling Figura V- Song Mark 20 microphene receively. DC 12 V Sampling Figura V- Song Mark 20 microphene receively. DC 12 V Sampling Figura V- Song Mark 20 microphene receively. DC 12 V Sampling Figura V- Figura V-		Light									
Rescention Betacam SX General Betacam SX Tage speed SPS15 mmx (M32) Paylocal Xearming time Most Ort mmx (M32) Recommended type Sampling frequency Sampling frequency Y135 Met 2018 Cast Xearming Frequency Y135 Met 2018 Cast Xearming Tore connection Recommended type Sampling frequency 15 mort loss VEX.VBY delay 15 mort loss Digital audio performance Sampling frequency Contraction Recommended type Digital audio performance Sampling frequency More than 86 dB Digital audio performance More than 86 dB Less than 70 dB More than 86 dB Less than 70 dB More of than 86 dB Less than 70 dB More of than 86 dB Less than 70 dB More of than 86 dB Less than 70 dB More of than 86 dB Less than 70 dB											
Seneral Betacam SX metal marked betac marked marked marked betacam SX metal ma	TD	DC output		4-pin (for wireless microp	hone receiver), DC 12 V						
Haps speid 39:515 mm/s (NIS)(39:57,575 mm/s (PAL) Playback/Recording time Abs. C Am with BC14-25X and the Calaback construction of the sector of the Calaback construction of the sector of the Calaback construction of the calaback constres of the calaback construction of the calaback construction of		Deparding format		Botoco	m CV						
Pilipida/Recording time Max. 62 min with DF4253A casetie Fast Torvard Time Approx.5 min with DF4253A Bervind Time Approx.5 min with DF4253A Song Bears X casetie (DF233A) Song Bears X casetie (DF233A) Song Dealers X casetie (DF233A) Song Bears X casetie (DF233A) Song Dealers X casetie (DF233A) Song Bears X casetie (DF233A) Countration B Bit/Sample Direct Tor Correction Reed Solomon code First correction Reed Solomon code Direct Tor Correct Tor Corec Tor Correct Tor Correct Tor Correct Tor Corect Tor C	General										
Frail forward time Approx. 5 min with BCT-25XA Revinit time Approx. 5 min with BCT-25XA Recommended tape Sony Betacen SX casets (ECT-SXI wite) Sampling frequency Y13. Mile; 8/78/Y CT-SXI Wite) Outpitzation Bit/Analysis Firor correction Read-Solomon code Video performance Ketor (21 puble) Sampling frequency 48 Hz (printrovide) with without Optital audio performance Sampling frequency Firing more presence 20 Hz 0.3 Hz 1.0 3 BPT 0.0 B Optital audio performance Sampling frequency Firing more presence 20 Hz 0.3 BPT 0.0 B Optital audio performance Sampling frequency Firing Miles Less than -70 dB Circle 11 Hz, reference level Less than -70 dB Circle 12 Hz 1.0 BPT 12 Js The specifications given abox were measured by CA-701, Camera Adaptor. Amera section 3 chip 2/3 hinh type Camera Power HAD 1000 FTI CCD Power HAD 1000 FTI CCD Power HAD 1000 FTI CCD Power HAD 1000 FTI CCD Power HAD 1000 FTI CCD Potical system The specifications given abox we											
Become time Approx.5 min with BECA25XA Becommended tape Sony Betcam SY casette (BCT-SXA series) Sampling frequency N.1.3.5 Min XV/N* C.1.5 Min X Grant Carp Detection Non XV/N* C.1.5 Min X Grant Carp Detection Non XV/N* C.1.5 Min XV/N* C.1.5 M		Fast forward time		Approx. 5 min v	vith BCT-62SXA						
Somy Belavian's OF cascette (BCTMA series) Sampling frequency 3.5 MHz, RVRP-6, 75 MHz Quantization 8 BUS-Simplic Error corrition 8 BUS-Simplic Digital audio performance VRV/6F Y aliay Outanitization 10 mm reles Digital audio performance VRV/6F Y aliay Prequency response 20 Hz Lo 20 Hz + 0.5 BHz / 0.0 BH Digital audio performance 20 Hz Lo 20 Hz + 0.5 BHz / 0.0 BH Prequency response 20 Hz Lo 20 Hz + 0.5 BHz / 0.0 BH Outanitization 20 Hz Lo 20 Hz + 0.5 BHz / 0.0 BH Outanitization Less than 1.00BH Bills repaired (Lemers tell) Less than 1.00BH Cross talk Less than 1.00BH Gr 11 Hz / reference level) * The specifications given above were measured by CA-701, Camera Adaptor. amera section 3 -chip 2/3-inch type 3 -chip 2/3-inch type Picture elements PML 79 E (MJ x 508 (V) Poter HAD 1000 IT CCL 16/4/43 Wdesstern IT CCD Picture elements PML 79 E (MJ x 508 (V) PAL 79 E (MJ x 506 V) PAL 79 E (MJ x 506 V) Picture speed NTSC: BIT (H) x 508 (V) File frint signale				Approx. 5 min v	vith BCT-62SXA						
Singling frequency Quantization For correction For correction For correction For correction Figure 19 For correction Figure 20 For correction Figu		Recommended tape									
Opamization 0 BitManple First correction Read Solomon code 1% or felss Video performance Kactor (21 puble) 1% or felss Digital audio performance Sampling frequency 48 H/z (synchronical with video) Caunitization 16 bitMample Frequency response 20 Hz to 20 Hz to 20 Hz to 20 Hz 36 BitMample (monthal of the mask of		Sampling frequency		SUNY BELACAM SP CASSETTE (BC	//B-Y: 6 75 MHz						
Inter correction Rect-Source Index performance Kfactor (2 puble) 1% or less ViRV/BY delay 15 ns ro less Digital audio performance Sampling frequency 48 Hzt (synchronized with video) Chantization 0 to 12 voice 6 bit/strangle Programmer 20 Hzt voice 20 Hzt voice 20 Hzt voice 20 Hzt voice Distriction Less than 0.08% Less than 0.08% 10 Hits 10 Hits Otto 10 Hits East ban 0.08% 10 Hits 10 Hits 10 Hits Hits Programmer 20 Hzt voice 20 Hzt voice 10 Hits Hits Hits Hits 10 Hits 10 Hits Hits Hits Hits 10 Hits 10 Hits Hits Hits Hits 10 Hits 10 Hits 10 Hits Hits Hits Hits Hits 10 Hits <td< td=""><td></td><td></td><td></td><td></td><td></td><td></td></td<>											
VR:VFE/delay 15 for less Digital audio performance Signifal audio performance 16 bit/sample Digital audio performance Cuantization 16 bit/sample Dynamic range 20 Hz to 20 Hz t											
Digital audio performance Sampling frequency 48 Hz (cynchronized with video) Countrization 16 bit/sample 16 bit/sample Prequency response 20 Hz to 2KHz + 0.5 dB/-1.0 dB Dynamic range (emphasis ON) Less than 0.08% Bit/sample Less than 0.08% If the requency response 20 Hz to 2KHz + 0.5 dB/-1.0 dB Own of the range More than 85 dB If the requency response Less than 0.08% If the response bit Less than -70 dB If the reference twell Below messurable limit Head from 20 dB Emphasis T1 = 50 µs, T2 = 15 µs (ON/OF selectable) Power HAD 1000 IT CCD Power HAD 1000 IT CCD Power HAD 1000 IT CCD Power HAD 1000 IT CCD Power HAD 1000 IT CCD Power HAD 1000 IT CCD Power HAD 1000 IT CCD Power HAD 1000 IT CCD Power HAD 1000 IT CCD Power HAD 1000 IT CCD Power HAD 1000 IT CCD Power HAD 1000 IT CCD Power HAD 1000 IT CCD Power HAD 1000 IT CCD Power HAD 1000 IT CCD Shufter speed NTSC: 161 (H) X 50 KO	/ideo performance										
Cuantization To bit/sample Frequency response 20 Hz to 20 Hz to 20 Hz - 03 B/-1 0 dB Dynamic range (emphasis ON) More than 85 dB Distortion Less than -0.08% ii Itit equals (Herecled) Less than -0.08% Cross talk 0.03% (Work States) 20 dB Emphasis 20 dB (ON/OFF selectable) * The specifications given above were measured by C-701. Camera Adaptor. amera section 3 - chip 273-inch type Samera Pickup device 3 - chip 273-inch type Power HAD 1000 IT CCD Power HAD 1000 IT CCD Power HAD 1000 IT CCD Optical system NTSC: 1100 NT 125, 1150 NT 1200 (15.94 / 3 Widescen IT CCD NTSC: 1100 NT 125, 1150 NT 1200 (15.94 / 3 Widescen IT CCD Optical system NL : 775 (17, Son 7, 120, 1720, 1720 NT 1200 (15.95 / 1200 NT 1200 NT 1200 (15.95 / 1200 NT 1200 NT 1200 (15.95 / 1200 NT 1200 NT 1200 NT 1200 (15.95 / 1200 NT 1200 NT 1200 NT 1200 NT 1200 NT 1200 (15.95 / 1											
Prequency response 2014 to 25 dB2-10 dB Dynamic range (emphask ON) More than 85 dB Distortion (at like, repta OL inferon left) Less than 0.08% (at like, repta OL inferon left) Less than -70 dB (at like, reference level) Below messurable limit Head noom 20 dB Emphase The specifications given above were measured by CA-701. Camera Adaptor. amera section 20 dB Child Jike, reference level) S-chip 2/3-inch type Power HAD 1000 11 CCD 3-chip 2/3-inch type Power HAD 1000 11 CCD Power HAD 1000 11 CCD Power HAD 1000 11 CCD Power HAD 1000 11 CCD Power HAD 1000 11 CCD Power HAD 1000 11 CCD Power HAD 1000 11 CCD Power HAD 1000 11 CCD Power HAD 1000 11 CCD Power HAD 1000 11 CCD Power HAD 1000 11 CCD Power HAD 1000 11 CCD Power HAD 1000 11 CCD Power HAD 1000 11 CCD Power HAD 1000 11 CCD Power HAD 1000 11 CCD Shatter speed NTSC: T038 (h) x 594 (v) Patter role speed Status 750 (r) rol00 (r) rol	Digital audio performance			48 kHz (synchronized with video)							
Dynamic range (emphasis ON) More than 85 dB Distortion Less than 0.08% Cross talk Less than 0.08% Gat NAz, inference level Below measurable limit Head of come 20 dB Emphasis T1 = 50 µs, T2 = 15 µs (ON/OFF selectable) * The specifications given above were measured by CA-701. Camera Adaptor. amera section 3-chip 2/3-inch type Power HAD 1000 IT CCD Power HAD 1000 IT CCD Power HAD 1000 IT CCD Power HAD 1000 IT CCD Power HAD 1000 IT CCD Power HAD 1000 IT CCD Power HAD 1000 IT CCD Power HAD 1000 IT CCD Power HAD 1000 IT CCD Power HAD 1000 IT CCD Power HAD 1000 IT CCD Power HAD 1000 IT CCD Power HAD 1000 IT CCD Power HAD 1000 IT CCD Power HAD 1000 IT CCD Power HAD 1000 IT CCD Power HAD 1000 IT CCD Power HAD 1000 IT CCD Power HAD 1000 IT CCD Power HAD 1000 IT CCD Power HAD 1000 IT CCD Prover HAD 1000 IT CCD Power HAD 1000 IT CCD Prover HAD 1000 IT CCD Power HAD 1000 IT CCD Prover HAD 1000 IT CCD Power HAD											
icinophasis ON) Less than 0.08% Distortion it site, reptas 01, reference level icross talk Less than -70 dB icross talk Less											
gl: lite: empta:00 (referes level) Gross talk (al: 1M4z, reference level) Wow & flutter Head room Emphasis (ON/OFF selectable) * The specifications given above were measured by CA-701, Camera Adaptor. amera section Camera Pickup device Shuffer device Pickup device Clss 00 to 1			INIDIA Q2 QR								
Cross talk (a) 114k; reference level) Less than -7:0 d8 Wow & flutter Below measurable limit Head from 20 d8 Emphasis (ON/OFF selectable) * The specifications given above were measured by CA-701, Camera Adaptor. amera section * The specifications given above were measured by CA-701, Camera Adaptor. Camera Pickup device 3-chip 2/3-inch type Power HAD 1000 FT CCD Power HAD 1000 FT CCD Power HAD 1000 FT CCD Pickup device NTSC: 511 (4) x 508 (v) Power HAD 1000 FT CCD Split in filters NTSC: 511 (4) x 508 (v) PL: 795 (H) x 596 (v) PL: 795 (H) x 500 (v) 1000 FL/25 (J250 (V) 1000 (V) 1000 (V) PL: 1038 (H) x 504 (V) Split in filters 1: CLEAR 2:560 K +164 MD PL: 795 (H) x 508 (V) PL: 103 (H) x 504 (V) PL: 103 (H) x 504 (V) Gain CL Sci 0: 10 1016 Hz (260 steps) CLEAR 2:560 K +164 MD DE PL: VLEAR 2:560 K +164 MD Gain CL Sci 0: 10 1016 Hz (320 step) CLS: 50.1 to 900 Hz (310 step) CLS: 50.2 to 9000 Hz (310 st			Less than 0.08%								
(at 1kHz, reference level) Wow & flutter Below measurable limit Head room 20 dB Emphasis (ON/OFF selectable) *1 The specifications given above were measured by CA-701, Camera Adaptor. amera section * The specifications given above were measured by CA-701, Camera Adaptor. Camera Pickup device 3-chip 2/3-inch type Power HAD 1000 16-9/4:3 Widescreen IT CCD Power HAD 1000 FIT CD 3-chip 2/3-inch type Power HAD 1000 Optical system NTSC: 811 (H) x 508 (V) F1.4 priom system 16-9/4:3 Widescreen IT CCD Power HAD 1000 FIT CD 16-9/4:3 Widescreen IT CCD Optical system F1.4 priom system 11: CLEAR 2:560 K+1764 ND 16-9/4:3 Widescreen IT CCD Power HAD 1000 FIT C2D 16-9/4:3 Widescreen IT CCD Shutter speed NTSC: 811 (H) x 508 (V) F1.4 priom system 16: 4-9/4:3 Widescreen IT CCD Power HAD 1000 FIT C2D 16: 9/4:3 Widescreen IT CCD Clear scan NTSC CLS: 60.0 to 1010 Hz (200 step3) CLS: 60.0 to 17000 Hz (260 step3) CLS: 60.1 to 7000 Hz (260			l ess than -70 dR								
Wow & futurer Below measurable limit Head room 20 dB Emphasis (ON/OFF selectable) 11 = 50 µs, T2 = 15 µs * The specifications given above were measured by CA-701, Camera Adaptor. 3-chip 2/3-inch type Camera Pickup device 3-chip 2/3-inch type Power HAD 1000 IT CCD Power HAD 1000 IT CCD Power HAD 1000 FT CCD Power HAD 1000 IT CCD Power HAD 1000 FT CCD Power HAD 1000 FT CCD Power HAD 1000 IT CCD Power HAD 1000 FT CCD Power HAD 1000 FT CCD Power HAD 1000 FT CCD Power HAD 1000 FT CCD Power HAD 1000 FT CCD Poter HAD 1000 FT CCD Power HAD 1000 FT CCD Power HAD 1000 FT CCD Poter HAD 1000 FT CCD Power HAD 1000 FT CCD NTSC: 1038 (H) x 594 (V) Shufter speed NTSC: Sto 0 to 1010 FT L2 (Sto 0 to 1010 FT C2G) FT00, 17100, 17200 (Sto 0 to 1020 FT) Gain -3, 0, +3, +6, +9, +12, +24, +30, +36, +42 dB (select in camera set up menu for L/M/H/TURBO) CLs 60 to 1010 FT L3 (Sto 3 to 10156 H2 (260 steps) CLS: 60.1 to 7000 H2 (260 steps) Ens mount Sensitivity F10 F9 (2000 k, 69 % reflective) (L14 kens, +42 dB Turbo Gain) (L14 kens, +42 dB Turbo Gain) </td <td></td> <td></td> <td colspan="8">Less trian - /U dB</td>			Less trian - /U dB								
Emphasis (NV/OFF selectable) T1 = 50 µs, T2 = 15 µs * The specifications given above were measured by CA-701, Camera Adaptor. Camera section Camera Pickup device 3-chip 273-inch type Power HAD 1000 IT CCD 9-chip 274- Power HAD 1000 IT CCD <td></td> <td></td> <td colspan="8">Below measurable limit</td>			Below measurable limit								
(ON/OFF selectable) * The specifications given above were measured by CA-701, Camera Adaptor. amera section Camera Pickup device 3-chip 2/3-inch type 3-chip 2/3-inch type Power HAD 1000 IT CCD Power HAD 100 IT CCD <td< td=""><td></td><td></td><td colspan="8">20 dB</td></td<>			20 dB								
* The specifications given above were measured by CA-701, Camera Adaptor. Camera Pickup device 3-chip 273-inch type Power HAD 1000 IT CCD Power HAD 1000 IT CCD 100 IT 25, 125, 125, 125, 125, 125, 125, 021 000 IF CS 150, 21 0000 IF			T1 = 50 μs, T2 =15 μs								
Camera Pickup device 3-chip 2/3-inch type Power HAD 1000 IT CCD 3-chip 2/3-inch type 3-chip 2/3-inch ty		(UN/OFF Selectable)	* The specifications given above w	ere measured by CA-701, Camera Ac	laptor.						
Power HAD 1000 IT CCD Power HAD 1000				-							
Picture elements IntSC: 811 (H) x 508 (V) IntSC: 1038 (H) x 504 (V) Picture elements PNSC: 811 (H) x 508 (V) PAL: 1038 (H) x 504 (V) Diplical system F1.4 prism system F1.4 prism system Built-in filters 1: CLEAR 2:5600 K+1/8 ND 3:5600 K 4:5600 K+1/64 ND Shutter speed NTSC: 111 (H) x 508 (H) x 594 (V) Gain -3. 0, +3, +6, +9, +12, +18, +24, +30, +36, +42 dB (select in camera set up menu for L/M/H/TURBO) Clear scan NTSC Clear scan NTSC PAL: (CLS: 60.3 to 10156 Hz (260 steps) CLS: 50.0 to 10101 Hz (312 steps) CLS: 50.1 to 7000 Hz (260 steps) Ers: mount Special bayonet mount Sensitivity F10 (F1.4 lens, +42 dB Turbo Gain) F9 Video S/N ratio (typical) K(H) curbo (ty) (s) (ty) (ty) (ty) (ty) (ty) (ty) (ty) (ty	Camera	Pickup device				3-chip 2/3-inch type					
Picture elements NTSC: 1311 (H) x 508 (V) NTSC: 1038 (H) x 504 (V) PAL: 795 (H) x 596 (V) F1.4 prism system Built-in filters 1: CLEAR 2:5600 K+1/8 ND 3:5600 X 4:5600 X+1/64 ND Shutter speed NTSC: 17100, 17250, 17500, 171000, 172000 (s) PAL: 1769, 17125, 17250, 17500, 171000, 172000 (s) PAL: 1769, 17125, 17250, 17500, 171000, 172000 (s) Clear scan NTSC: CL5:60.3 to 10156 Hz (260 steps) CL5:60.3 to 10000 Hz (260 steps) Clear scan NTSC: CL5:50.0 to 101011 Hz (312 steps) CL5:50.2 to 9000 Hz (310 steps) ECS: 30.4 to 88.3 Hz (248 steps) Lens mount Special bayonet mount Special bayonet mount F9 (2000 bx, 89.9% reflective) F10 F9 Winimum illumination Approx. 0.3 bx Approx. 0.3 bx (F1.4 lens, +42 dB Turbo Gain) (F1.4 lens, +42 dB Turbo Gain) F9 Video S/N ratio (typical) F0% (Typical) 70% (Typical) 70% (Typical) Warri-up time 2 s Modulation depth at 5 MHz 60% (Typical) 70% (Typical) 70% (Typical) Werwfinder CRT 1.5-inch monochrome 2-inch monochrome 2-inch monochrome 2-inch monochrome			Power HAD 1000 TI CCD		Power HAD 1000 FIT CCD	16:9/4:3 Widescreen FIT CCD					
Optical system F1.4 prism system Built-in filters 1: CLEAR 2:5600 K+1/64 ND Shutter speed NTSC: 17100, 17125, 17250, 17500, 171000, 17200 (s) Gain -3, 0, +3, +6, +9, +12, +18, +24, +30, +36, +42 dB (select in camera set up menu for L/M/H/TURBO) Clear scan NTSC CLS:60.1 to 10156 Hz (260 steps) CLS:60.1 to 7000 Hz (260 steps) FAL CLS:60.1 to 10101 Hz (312 steps) CLS: 60.1 to 7000 Hz (260 steps) FAL CLS:50.0 to 10101 Hz (312 steps) CLS: 50.2 to 9000 Hz (310 steps) ECS: 25.4 to 48.7 Hz (295 steps) Lens mount Special bayonet mount F9 (2000 k, 89 % reflective) Approx. 0.3 tk Approx. 0.35 lk (F1.4 lens, +42 dB Turbo Gain) (F1.4 lens, +42 dB Turbo Gain) (F1.4 lens, +42 dB Turbo Gain) Video S/N ratio (typical) Approx. 0.3 lk Approx. 0.35 lx (without EVS) 400 TV lines, (with EVS) 450 TV lines Registration 0.05% (all zones, without lens) Eelow measurable level (without lens) 2 s Modulation depth at 5 MHz 60% (Typical) 70% (Typical) 70% (Typical) 70% (Typical) Viewfinder CRT 1.5-inch monochrome 2 -inch mon		Picture elements			NTSC: 1038 (H) x 504 (V)						
Built-in filters 1: CLEAR 2:5600 K+176 ND 3:5600 K 4:5600 K+176 ND Shutter speed NTSC: 1/100, 1/125, 1/250, 1/500, 1/1000, 1/2000 (s) Gain -3, 0, +3, +6, +9, +12, +18, +24, +30, +36, +42 dB (select in camera set up menu for L/M/H/TURBO) Clear scan NTSC CLS:60.3 to 10156 Hz (260 steps) ECS: 30, 4 to 58, 3 Hz (248 steps) PAL CLS:60.1 to 1001 Hz (312 steps) CLS:50.0 to 10101 Hz (312 steps) CLS:50.2 to 9000 Hz (310 steps) Ecs: 30, 4 to 58, 3 Hz (248 steps) CLS: 50.2 to 9000 Hz (310 steps) Ecs: 30, 4 to 58, 3 Hz (248 steps) CLS: 50.2 to 9000 Hz (310 steps) Ecs: 35.4 to 48.7 Hz (295 steps) CLS: 50.2 to 9000 Hz (310 steps) Ecs: 35.4 to 48.7 Hz (295 steps) CLS: 50.2 to 9000 Hz (310 steps) Ecs: 35.4 to 48.7 Hz (295 steps) CLS: 50.2 to 9000 Hz (310 steps) Ecs: 35.4 to 48.7 Hz (295 steps) CLS: 50.2 to 9000 Hz (30 steps) Vertical resolution Approx. 0.3 Ix (F1.4 lens, +42 dB Turbo Gain) (F1.4 lens, +42 dB Turbo Gain) Vertical resolution NTSC: (without EVS) 400 TV lines, (with EVS) 450 TV lines Registration 0.05% (212 ones, without lens) 2 s Geometric distortion Below measurable level (without lens) 2 s<			PAL: 795 (H) x 596 (V)								
Shutter speed NTSC: 1/100, 1/125, 1/250, 1/1000, 1/2000 (s) Gain -3, 0, +3, +6, +9, +12, +18, +24, +30, +36, +42 dB (select in camera set up menu for L/M/H/TURBO) Clear scan NTSC PAL (CLS:60.3 to 10156 Hz (260 steps) CLS:50.0 to 10101 Hz (312 steps) CLS:60.1 to 7000 Hz (248 steps) Ecrs. 30.0 + 38, +6, +9, +12, +18, +24, +30, +36, +42 dB (select in camera set up menu for L/M/H/TURBO) ECS: 30.4 to 58.3 Hz (248 steps) PAL CLS:50.0 to 10101 Hz (312 steps) CLS:50.2 to 9000 Hz (310 steps) ECS: 30.4 to 58.3 Hz (248 steps) Lens mount Special bayonet mount Special bayonet mount F9 (2000 k, 89.9% reflective) F10 F9 F9 (2000 k, 99.9% reflective) F10 F14 lens, +42 dB Turbo Gain) F14 lens, +42 dB Turbo Gain) Vietical resolution Approx. 0.3 lx F14 lens, +42 dB Turbo Gain) F14 lens, +42 dB Turbo Gain) Vietical resolution Matter be10, Mithout EVS) 400 TV lines, (with EVS) 530 TV lines											
PAL: 1/60, 1/125, 1/250, 1/2000 (s) ⁻ Gain											
Gain -3, 0, +3, +6, +9, +12, +18, +24, +30, +36, +42 dB (select in camera set up menu for L/WH/TURBO) Clear scan NTSC CLS:60.3 to 10156 Hz (260 steps) CLS:60.1 to 7000 Hz (260 steps) ECLS: 60.2 to 7000 Hz (200 steps) PAL CLS:50.0 to 10101 Hz (312 steps) CLS:60.1 to 7000 Hz (200 steps) ECS: 30.4 to 58.3 Hz (248 steps) Lens mount Special bayonet mount Special bayonet mount Sensitivity F10 F9 (2000 k, 89.9% reflective) F10 F9 (2000 k, 89.9% reflective) F10 F9 Video S/N ratio (typical) Approx. 0.3 1k Approx. 0.35 1k Video S/N ratio (typical) F1.4 lens, +42 dB Turbo Gain) F1.4 lens, +42 dB Turbo Gain) Video S/N ratio (typical) Approx. 0.3 1k Approx. 0.35 1k Registration 0.05% (all zones, without EVS) 400 TV lines, (with EVS) 450 TV lines Registration 0.05% (all zones, without lens) 2 s Modulation depth at 5 MHz 60% (Typical) 70% (Typical) 70% (Typical) Viewfinder CRT 1.5-inch monochrome 1.5-inch monochrome 2inch mor Viewfinder CRT <td< td=""><td></td><td>shutter speed</td><td></td><td></td><td></td><td></td></td<>		shutter speed									
PAL CLS:50.0 to 10101 Hz (312 steps) CLS:50.2 to 9000 Hz (310 steps) ECS: 30.4 to 58.3 Hz (248 steps) Lens mount Special bayonet mount Special bayonet mount ECS: 25.4 to 48.7 Hz (295 steps) Sensitivity F10 F9 ECS: 25.4 to 48.7 Hz (295 steps) (2000 k, 89.9% reflective) Approx. 0.3 lx Approx. 0.35 k Video S/N ratio (typical) Approx. 0.3 lx Approx. 0.35 k Video S/N ratio (typical) NTSC: (without EVS) 400 TV lines, (with EVS) 530 TV lines Vertical resolution PAL: (without EVS) 400 TV lines, (with EVS) 530 TV lines Registration 0.055% (all zones, without lens) Warm-up time 2 Modulation depth at 5 MHz 60% (Typical) Viewfinder CRT CITols BRIGHT control, CONTRAST control, PEAKING control, TALLY. ZEBRA, DISPLAY switches Horizontal resolution 600 TV lines Wicrophone Ultra-directional (detachable) upplied accessories Shoulder Belt (1), Microphone (1), XLR Cap (4), Maintenance Manual Part 1 (1), Operation Manual (1) *ptional accessories (see page 12, for detail) BP-L90A/L60A Battery, BP-M50/M100 Battery, BC-L120 Battery Charger, AC-M50 Battery Charger, AC-DN2B AC adaptor		Gain	-3, 0, +3, +6, +			L/M/H/TURBO)					
PAL CLS:50.0 to 10101 Hz (312 steps) CLS:50.2 to 9000 Hz (310 steps) ECS: 25.4 to 48.7 Hz (295 steps) Lens mount Special bayonet mount Special bayonet mount Sensitivity F10 F9 (2000 lx, 89.9% reflective) K11.4 lens, +42.dB Turbo Gain) (f1.4 lens, +42.dB Turbo Gain) Video S/N ratio (typical) Approx. 0.3 lx (f1.4 lens, +42.dB Turbo Gain) Vietical resolution NTSC: (without EVS) 400 TV lines, (with EVS) 530 TV lines Registration 0.05% (all zones, without lens) Geometric distortion Below measurable level (without lens) Warm-up time 2 s Modulation depth at 5 MHz 60% (Typical) 70% (Typical) 70% (Typical) Viewfinder CRT 1.5-inch monochrome 2.inch monochrome 1.5-inch monochrome Viewfinder Shoulder Belt (1), Microphone (1), XLR Cap (4), Maintenance Manual Part 1 (1), Operation Manual (1) 450 TV lines upplied accessories Shoulder Belt (1), Microphone (1), XLR Cap (4), Maintenance Manual Part 1 (1), Operation Manual (1) BPI-00A/L60A Battery, BP-M50/M100 Battery, CA-702/702P, CA-755 Camera Adaptors, AC-6 DR2B AC adaptor, AC-550/550CE AC Adaptor, WRR-852A/852B Sloi-in Wireless Receiver, WRR-982A/852B Dal Diversity Wireless Receiver, WRR-982A/8		Clear scan NTSC	CLS:60.3 to 10156 Hz (260 steps)	CLS:60.1 to 7000 Hz (260 steps)							
Lens mount ECS: 25.4 to 48.7 Hz (295 steps) Sensitivity F10 Sensitivity F10 (2000 k, 89.9% reflective) F10 Minimum illumination Approx. 0.3 1k (F1.4 lens, +42 dB Turbo Gain) (F1.4 lens, +42 dB Turbo Gain) Vieworkical resolution (F1.4 lens, +42 dB Turbo Gain) Vietical resolution (F1.4 lens, +42 dB Turbo Gain) Vietical resolution (F1.4 lens, +42 dB Turbo Gain) Wertical resolution (F1.4 lens, +42 dB Turbo Gain) Wertical resolution NTSC: (without EVS) 400 TV lines, (with EVS) 450 TV lines Registration 0.05% (all zones, without lens) Geometric distortion Below measurable level (without lens) Warm-up time 2 s Modulation depth at 5 MHz 60% (Typical) Tork (Chr) 00% (Typical) Tork (Chr) BRIGHT control, CONTRAST control, TALLY, ZEBRA, DISPLAY switches Horizontal resolution 600 TV lines Microphone Uitra-directional (detachable) upplied accessories Shoulder Belt (1), Microphone (1), XLR Cap (4), Maintenance Manual Part 1 (1), Operation Manual (1) prional accessories (see page 12, for detail) BPL-90A/L60A Battery, BP-M50/M100 Battery, CA-702/702P, CA-755 Camera Adaptors, CAC-6 Return Video Selector, Moduler Belt (1), Microphone (1), XLR Cap (4), Maintenance Manua		DAL		CLC-E0.2 to 0000 Lts (210 store)							
Lens mount Special bayonet mount Sensitivity F10 (2000 k; 89,9% reflective) F10 Minimum illumination Approx. 0.3 lx (F1.4 lens, +42 dB Turbo Gain) (F1.4 lens, +42 dB Turbo Gain) Video S/N ratio (typical) 63 dB (NTSC)/61 dB (PAL) Vertical resolution NTSC: (without EVS) 400 TV lines, (with EVS) 530 TV lines Registration 0.05% (all zones, without lens) Geometric distortion Below measurable level (without lens) Warm-up time 2 s Modulation depth at 5 MHz 60% (Typical) 70% (Typical) 70% (Typical) 70% (Typical) 70% (Typical) Viewfinder CRT 1.5-inch monochrome 2-inch monochrome 2-inch monochrome 1.5-inch monochrome 2-inch monochrome 1.5-inch monochrome 2-inch monochrome 0.0 TV lines 450 TV lines 450 TV lines Microphone Ultra-directional (detachable) upplied accessories Shoulder Belt (1), Microphone (1), XLR Cap (4), Maintenance Manual Part 1 (1), Operation Manual (1) ptional accessories (see page 12, for		PAL	CL3.50.0 10 10101 HZ (312 steps)	GE3.50.2 10 9000 Hz (310 steps)							
Sensitivity F10 (2000 k, 89.9% reflective) F10 Minimum illumination Approx. 0.3 k (F1.4 lens, +42 dB Turbo Gain) Video S/N ratio (typical) 63 dB (NTSC)/61 dB (PAL) Vertical resolution NTSC: (without EVS) 400 TV lines, (with EVS) 530 TV lines Registration 0.05% (all zones, without lens) Geometric distortion Below measurable level (without lens) Warm-up time 2 s Modulation depth at 5 MHz 60% (Typical) 70% (Typical) Viewfinder CRT 1.5-inch monochrome 2.inch monochrome Viewfinder Shoulder Belt (1), Microphone (1), XLR Cap (4), Maintenance Manual Part 1 (1), Operation Manual (1) upplied accessories Shoulder Belt (1), Microphone (1), XLR Cap (4), Maintenance Manual Part 1 (1), Operation Manual (1) BPI-190A/L60A Battery, BP-M50/M100 Battery, BC-L120 Battery Charger, BC-M50 Battery Charger, AC-DN2B AC adaptor, AC-550/550CE AC Adaptor, WRR-852A/852B Sloi-in Wireless Receiver, WRR-98CA/852B Dual Diversity Wireless Receiver, WRR-98CA/852B Dual Diversity Wireless Receiver, Part Part		Lens mount		Special bayo							
Minimum illumination Approx. 0.3 kz (F1.4 lens, +42 dB Turbo Gain) Video S/N ratio (typical) (F1.4 lens, +42 dB Turbo Gain) Video S/N ratio (typical) 63 dB (NTSC)/61 dB (PAL) Vertical resolution NTSC: (without EVS) 400 TV lines, (with EVS) 530 TV lines Registration 0.05% (all zones, without lens) Geometric distortion Below measurable level (without lens) Warm-up time 2 s Modulation depth at 5 MHz 60% (Typical) 70% (Typical) 70% (Typical) Viewfinder CRT 1.5-inch monochrome 2-inch monochrome 1.5-inch monochrome Viewfinder Shoulder to 600 TV lines 600 TV lines 600 TV lines 450 TV lines Introphone Ultra-directional (detachable) 450 TV lines 450 TV lines 450 TV lines upplied accessories Shoulder Belt (1), Microphone (1), XLR Cap (4), Maintenance Manual Part 1 (1), Operation Manual (1) BP-190A/L60A Battery, BP-M50/M100 Battery, BC-L120 Battery Charger, BC-M50 Battery Charger, AC-DN2B AC adaptor, AC-550/550CE AC Adaptor, WRR-852A/852 Buol-In Wireless Receiver', WN-98 Receiv		Sensitivity	F10								
(F1.4 lens, +42 dB Turbo Gain) (F1.4 lens, +42 dB Turbo Gain) Video S/N ratio (typical) 63 dB (NTSC)/61 dB (PAL) Vertical resolution NTSC: (without EVS) 400 TV lines, (with EVS) 450 TV lines Registration 0.05% (all zones, without lens) Geometric distortion Below measurable level (without lens) Warm-up time 2 s Modulation depth at 5 MHz 60% (Typical) 70% (Typical) Viewfinder CRT 1.5-inch monochrome 2.inch monochrome Controls BRIGHT control, CONTRAST control, PEAKING control, TALLY, ZEBRA, DISPLAY switches 450 TV lines Horizontal resolution 600 TV lines 450 TV lines 600 TV lines wurget accessories Shoulder Belt (1), Microphone (1), XLR Cap (4), Maintenance Manual Part 1 (1), Operation Manual (1) Implied accessories (see page 12, for detail) BP-L90A/L60A Battery, BP-M50/M100 Battery, BC-L120 Battery Charger, BC-M50 Battery Charger, AC-DN2B AC adaptor, AC-550/550CE AC Adaptor, WRR-852A/852 Biol-in Wireless Receiver, WRR-98CA/852B Dual Diversity Wireless Receiver, MRR-98CA/852B Dual Diversity Wireless Receiver, WRR-98CA/852B Dual Diversity Wireless Receiver, RN-99 Remol CCU-550X/550AC Camera Control Unit, CA-702/702/			A#0.0.1		America 0.05 1						
Video S/N ratio (typical) 63 dB (NTSC)/61 dB (PAL) Vertical resolution NTSC: (without EVS) 400 TV lines, (with EVS) 530 TV lines Registration 0.05% (all zones, without lens) Geometric distortion Below measurable level (without lens) Warm-up time 2 s Modulation depth at 5 MHz 60% (Typical) 70% (Typical) 70% (Typical) Viewfinder CRT 1.5-inch monochrome 2-inch monochrome 1.5-inch monochrome 2-inch monochrome Controls BRIGHT control, CONTRAST control, FAKING control, TALLY, ZBRA, DISPLAY switches Horizontal resolution 450 TV lines 450 TV lines 450 TV lines upplied accessories Shoulder Belt (1), Microphone (1), XLR Cap (4), Maintenance Manual Part 1 (1), Operation Manual (1) Shoulder Belt (1), Microphone (1), XLR Cap (4), Maintenance Manual Part 1 (1), Operation Manual (1) BP-L90A/L60A Battery, BP-M50/M100 Battery, BC-L120 Battery Charger, BC-M50 Battery Charger, AC-DN2B AC adaptor, AC-550/550CE AC Adaptor, WRR-852A/852 SI Sol-in Wires Receiver, WRR-862A/852 Dual Diversity Wiresity Wiresity Wrestres Receiver, RMP-9 Remol		ivinimum illumination									
Vertical resolution NTSC: (without EVS) 400 TV lines, (with EVS) 450 TV lines Registration PAL: (without EVS) 480 TV lines, (with EVS) 530 TV lines Geometric distortion Below measurable level (without lens) Warm-up time 2 s Modulation depth at 5 MHz 60% (Typical) 70% (Typical) 70% (Typical) Viewfinder CRT Controls BRIGHT control, CONTRAST control, PEAKING control, TALLY, ZEBRA, DISPLAY switches Horizontal resolution 600 TV lines 600 TV lines Microphone Ultra-directional (detachable) upplied accessories Shoulder Belt (1), Microphone (1), XLR Cap (4), Maintenance Manual Part 1 (1), Operation Manual (1) ptional accessories (see page 12, for detail) BP-L90A/L60A Battery, BP-M50/M100 Battery, BC-L120 Battery Charger, BC-M50 Battery Charger, AC-DN2B AC adaptor, AC-550/550CE AC Adaptor, WRR-852A/852B Sloi-In Wireless Receiver', RN-P9 Remol CCU-550A/550AC Camera Control Unit, CA-701, CA-702/702, CA-755 Camera Adaptors, AC-6 Return Video Selector, AC-550/550CE AC Adaptor, WRR-852A/852B Sloi-In Wireless Receiver', RN-P9 Remol CCU-550A/550AC Camera Control Unit, CA-702, CA-7502 Camera Adaptors, AC-6 Return Video Selector, AC-550/550CE AC Adaptor, CAC-6 Camera Adaptory, CA-752/702		Video S/N ratio (typical)		63 dB (NTSC)							
PAL: (without EVS) 480 TV lines, (with EVS) 530 TV lines Registration 0.05% (all zones, without lens) Geometric distortion Below measurable level (without lens) Warm-up time 2 s Modulation depth at 5 MHz 60% (Typical) 70% (Typical) Ziewfinder CRT 1.5-inch monochrome 2.inch more Zientrols BRIGHT control, CONTRAST control, PEAKING control, TALLY, ZEBRA, DISPLAY switches Horizontal resolution 600 TV lines 450 TV lines 600 TV lines 450 TV lines upplied accessories Shoulder Belt (1), Microphone (1), XLR Cap (4), Maintenance Manual Part 1 (1), Operation Manual (1) ptional accessories (see page 12, for detail) BPI-Q90A/L60A Battery, BP-M50/M100 Battery, BC-L120 Battery Charger, BC-M50 Battery Charger, AC-DN2B AC adaptor, AC-550/550CE AC Adaptor, WRR-852A/852 Biol-in Wireless Receiver, WRR-862A/852 Biol-in Wireless Receiver, WRR-98CA/852B Dual Diversity Wireless Receiver, WRR-98CA/											
Geometric distortion Below measurable level (without lens) Warm-up time 2 s Modulation depth at 5 MHz 60% (Typical) 70% (Typical) 70% (Typical) Viewfinder CRT 1.5-inch monochrome 2-inch monochrome 1.5-inch monochrome 2-inch monochrome Viewfinder CRT 1.5-inch monochrome 2-inch monochrome 1.5-inch monochrome 2-inch monochrome Wiewfinder CRT 1.5-inch monochrome 2-inch monochrome 1.5-inch monochrome 2-inch monochrome Wiewfinder CRT 1.5-inch monochrome 2-inch monochrome 1.5-inch monochrome 2-inch monochrome Wiewfinder CRT 1.5-inch monochrome 2-inch monochrome 1.5-inch monochrome 2-inch monochrome Wiewfinder Geontrols BRIGHT control, CONTRAST control, PEAKING control, TALLY, ZEBRA, DISPLAY switches Microphone Uitra-directional (detachable) 600 TV lines 450 TV lines upplied accessories Shoulder Belt (1), Microphone (1), XLR Cap (4), Maintenance Manual Part 1 (1), Operation Manual (1) 'ptional accessories (see page 12, for detail) BP-L90A/L60A Battery, BP-M50/M100 Battery, BC-L120 Battery Ch				PAL: (without EVS) 480 TV li	nes, (with EVS) 530 TV lines						
Warm-up time 2 s Modulation depth at 5 MHz 60% (Typical) 70% (Typical)											
Modulation depth at 5 MHz 60% (Typical) 70% (Typical)											
Viewfinder CRT CRT 1.5-inch monochrome 2.inch monochrome 1.5-inch monochrome 2.inch monochrome 450 TV lines 450 TV line			60% (Typical)			70% (Typical) 55% (Typical)					
Controls BRIGHT control, CONTRAST control, PEAKING control, TALLY, ZERA, DISPLAY switches Horizontal resolution 600 TV lines 450 TV lines 600 TV lines 600 TV lines 450 TV lines upplied accessories Shoulder Belt (1), Microphone (1), XLR Cap (4), Maintenance Manual Part 1 (1), Operation Manual (1) ptional accessories (see page 12, for detail) BP-L90A/L60A Battery, BP-M50/M100 Battery, BC-L120 Battery Charger, BC-M50 Battery Charger, AC-DN2B AC adaptor, AC-550/550CE AC Adaptor, WRR-852/85B Sloi-In Wireless Receiver", RM-P9 Remoti CCU-550/550CE Ace mera Control Unit, CA-701, CA-702/702P, CA-755 Camera Adaptors, CAC-6 Return Video Selector", RM-P9 Remoti CCU-550/550CE Ace Mathematical Control Unit, CA-701, CA-702/702P, CA-755	Viewfinder					2-inch monochrome					
Horizontal resolution 600 TV lines 450 TV lines 600 TV lines 600 TV lines 450 TV li											
upplied accessories Shoulder Belt (1), Microphone (1), XLR Cap (4), Maintenance Manual Part 1 (1), Operation Manual (1) ptional accessories (see page 12, for detail) BP-L90A/L60A Battery, BP-M50/M100 Battery, BC-L120 Battery Charger, BC-M50 Battery Charger, AC-DN2B AC adaptor, AC-550/550CE AC Adaptor, WRR-855A/855B Slot-in Wireless Receiver, WRR-862A/862B Dual Diversity Wireless Receiver, WRR-98CA/862B Dual Diversity Wireless Receiver, PR-P9 Remot CCU-550A/550AC Camera Catheron Camera Adaptors, CAC-6 Return Video Selector,		Horizontal resolution		450 TV lines 600 TV lines	600 TV lines	450 TV lines 600 TV lines					
Shoulder Belt (1), Microphone (1), XLR Cap (4), Maintenance Manual Part 1 (1), Operation Manual (1) ptional accessories (see page 12, for detail) BP-L90A/L60A Battery, BP-M50/M100 Battery, BC-L120 Battery Charger, BC-M50 Battery Charger, AC-DN2B AC adaptor, AC-550/550CE AC Adaptor, WRR-855A/855B Slot-in Wireless Receiver, WRR-862A/862B Dual Diversity Wireless Receiver*, RM-P9 Remot CCU-550A/550AP Camera Control Unit, CA-701, CA-702/702P, CA-755 Camera Adaptors, CAC-6 Return Video Selector,	upplied executive	Microphone		Ultra-directiona	al (detachable)						
Imptional accessories (see page 12, for detail) BP-L90A/L60A Battery, BP-M50/M100 Battery, BC-L120 Battery Charger, BC-M50 Battery Charger, AC-DN2B AC adaptor, AC-550/550CE AC Adaptor, WRR-855A/855B Slot-in Wireless Receiver, WRR-862A/862B Dual Diversity Wireless Receiver*, RM-P9 Remot CCU-550A/550AP Camera Control Unit, CA-701, CA-702/702P, CA-755 Camera Adaptors, CAC-6 Return Video Selector,	upplied accessories		Shoulder Belt (1), Microphone (1).	XLR Cap (4), Maintenance Manual F	Part 1 (1), Operation Manual (1)						
AC-550/550CE AC Adaptor, WRR-855A/855B Slot-in Wireless Receiver, WRR-862A/862B Dual Diversity Wireless Receiver*, RM-P9 Remot CCU-550A/550AP Camera Control Unit, CA-701, CA-702/702P, CA-755 Camera Adaptors, CAC-6 Return Video Selector,	ptional accessories (see p	bage 12, for detail)									
CCU-550A/550AP Camera Control Unit, CA-701, CA-702/702P, CA-755 Camera Adaptors, CAC-6 Return Video Selector,			BP-L90A/L60A Battery, BP-M50/M1	100 Battery, BC-L120 Battery Charge	r, BC-M50 Battery Charger, AC-DN	I2B AC adaptor,					
Det dot an entral control offic, or for, or for, or for for a data a data a data in video selector,											
BKW-401 Viewfinder Rotation Bracket, LC-DN7 Carrying Case, BCT-5CLN Cleaning Cassette,			BKW-401 Viewfinder Rotation Brac	ket, LC-DN7 Carrying Case, BCT-5CL	N Cleaning Cassette,						
BCT-12SXA/22SXA/32SXA/62SXA Betacam SX Cassette					0						

Specifications

	DNW-A75/A75P Editing Recorder	DNW-75/75P Editing Recorder	DNW-A65/A65P Editing Player
eneral			
ower requirements		AC 100 V to 240 V, 50/60 Hz 184 VA	
ower consumption	215 VA	195 VA	
perating temperature		+41°F to +104°F (+5°C to +40°C)	
orage temperature		-4°F to +140°F (-20°C to +60°C)	
umidity		25 to 80% (relative humidity)	
leight	62 lb 13 oz (28.5 kg)	61 lb 10 oz (28 kg)	
imensions (W x H x D)	16 7/	'8 x 9 3/8 x 20 3/4 inches (427 x 237 x 5	24 mm)
ape speed Betacam SX		15 mm/s (525 mode), 59.575 mm/s (625	
Betacam/Betacam SP	118.6 mm/s (DNW-A75)/ 101.5 mm/s (DNW-A75P)	-	118.6 mm/s (DNW-A65)/ 101.5 mm/s (DNW-65P)
igital playback time		Max. 194 min with BCT-194SXLA cassette	
ast forward/rewind time		Approx. 3 min with BCT-194SXLA casset	te
earch speed range Betacam SX		±78 times normal playback speed	
Betacam/Betacam SP	±35 (NTSC)/42 (F	AL) times normal playback speed (except	for DNW-A75/A75P)
ervo lock time		0.5 s or less (from standby on)	
pad/unload time		6 s or less	
out/output signals			1
nalog composite input	BNC (x1 with active through out),		-
nalog composite output		uding one character out), 1.0 Vp-p, 75 Ω,	
nalog component input	BNC (x3 for 1 set, Y/R-Y/B-Y), Y:1.0 Vp-p, 75		
nalog component output		B-Y), Y:1.0 Vp-p, 75 Ω, sync negative, R-Y,	
DI input	BNC (x2, including one active through out),		-
DI output	BNC (x3, including one a	active through out), SMPTE 259M (ITU-R E	3T.656-3), 270 Mb/s
DTI-CP output (option)		BNC (x2), Max. x2 speed SMPTE 326M	
nalog audio input	XLR (x4, CH		-
nalog audio output		XLR (x4, CH1/2/3/4)	
eadphone output		Standard jack (x1), stereo	
nalog audio monitor output (L/R)		XLR (x2)	
igital audio input (CH1/2, 3/4)	BNC (x2), A		-
igital audio output (CH1/2, 3/4)	((2));	BNC (x2), AES/EBU	
mote control Remote	D	-sub 9-pin (x2, IN/OUT), Sony 9-pin remo	te interface
RS-232C		D-sub 9-pin (x1), RS-232C interface	
Video Process		D-sub 15-pin (x1)	
Connector for Control Panel		Mini D-sub 29-pin (x1)	
Parallel Remote		50-pin (x1)	
eference input	BNC (x1), 0.3 Vp-p, 75 Ω, sync ne		-
me code input	XLR (>		
me code output	ALK (/	XLR (x1)	_
ocessor adjustment range			
deo level		±3 dB/∞ to +3 dB selectable	
hroma level		$\pm 3 \text{ dB/} \approx 10 \pm 3 \text{ dB}$ selectable	
		±30 IRE/±210 mV	
etup/Black level		±30 RE/±210 MV ±30°	
hroma phase/hue			
ystem sync phase		±15 μs	
ystem SC phase		±200 ns	
'C delay	±100 ns (Betacam/Betacam SP playback only)	-	±100 ns (Betacam/Betacam SP playback on
igital video performance			
omposite input level		±3 dB	
ampling frequency		Y: 13.5 MHz, R-Y/B-Y: 6.75 MHz	
uantization		8 bits/sample	
ror correction		Reed-Solomon code	
igital input to analog component output	K-factor (2T puls	e): 1% or less	-
nalog component recording playback		Input A/D quantization: 10 bits/sample K-factor (2T pulse): 1% or less	
		LF non-linearity: 3.0% or less	
nalog composite recording playback		Differential gain: 2% or less	
		Differential phase: 2° or less YC delay: 20 ns or less	
		K-factor (2T pulse): 1% or less	
gital audio performance			
ampling frequency		48 kHz (synchronized with video)	
uantization		16 bits/sample	
equency response (0 dB at 1 kHz)		20 Hz to 20 kHz +0.5 dB/-1.0 dB	
ynamic range (at 1 kHz, emphasis ON)		More than 90 dB	
stortion (at 1 kHz, emphasis ON, reference level)		Less than 0.05%	
ross talk (at 1 kHz, between any two channels)		Less than -80 dB	
'ow & flutter		Below measurable level	
ead room		20 dB (18 dB selectable)	
mphasis (ON/OFF selectable in REC mode)		T1=50 μs, T2=15 μs	
pplied accessories			
	PSW 4 x 16 Rack Mou	nt Screw (x4), Operation manual (x1), Ma	aintenance manual (x1)
tional accessories (see page 12, for each item)			
	BVR-50 Video Process Controller, DTR-3000 Dyna BKNW-124 SDTI-CP Output Board, RMIN-111 R BCT-64SXLA/94SXLA/124SXLA/184SXLA/194SXL RCC-5G/10G/30G Remote Cable, Maintenance I	ick Mount Kit, BCT-12SXA/22SXA/32SXA/62 A Betacam SX Cassette (Large), BCT-5CLN	2SXA Betacam SX Cassette (Small),

	DNW-A28/A28P Portable Recorder	DNW-A25WS/A25WSP Portable Recorder	J-1/901 (analog component output) Compact Player	J-1/902 (SDI output) Compact Player	
General					
Power requirements	DC	12 V		10 V, 50/60 Hz	
Power consumption	58 W	65 W		W (
Operating temperature		F (0°C to +40°C)	+5°C to +40°C (+41°F to +104°F) -20°C to +60°C (-4°F to +140°F)		
Storage temperature Humidity		(-20°C to +60°C)			
Weight	12 lb. 12 oz (5.8 kg)	lative humidity) 14 lb 5 oz (6.5 kg)		lative humidity) 5 lb 7 oz)	
Dimensions (W x H x D)	8 3/8 x 5 1/4 x 18 inches	8 3/8 x 5 7/8 x 18 1/2 inches		x 397 mm	
	(210 x 132 x 455 mm)	(211 x 149 x 467 mm)		15 3/4 inches)	
Tape speed Betacam SX	59.515 mm/s (525 mc	ode), 59.575 mm/s (625 mode)	59.515 mm/s (525 mode)	, 59.575 mm/s (625 mode)	
Betacam/Betacam SP		c)/101.5 mm/s (PAL)		, 101.5 mm/s (625 mode)	
Digital playback/recording time		BCT-62SXA cassette	Max. 194 min playback with BCT-194SXLA cassette		
Fast forward/rewind time		BCT-62SXA cassette	Approx. 5 min with BCT-184SXLA cassette		
Search speed range Betacam SX	±24 times norma	±35 times normal playback speed			
Betacam/Betacam SP	±10 times norma	±18 times normal playback speed 0.5 s or less (from standby on)			
Servo lock time	-	om standby on)			
Load/unload time	6 S C	or less	650	or less	
Input/output signals	PNC (v1) 10 //p p	75 Ω , sync negative			
Analog composite input Analog composite output		e character out), sync negative	PNC (v1) Dip jack	- (x1), 1.0 Vp-p, 75 Ω	
Analog composite output	BINC (x2, including on		BNC (x1), PIII Jack BNC (x3)	(x1), 1.0 vp-p, 75 sz	
SDI input	RNIC (v1) SMPTE 250	– M (ITU-R BT.656-3) 270 Mb/s	DIVC (X3)	-	
SDI output		M (ITU-R BT.656-3) 270 Mb/s	-	– BNC (x1), SMPTE 259M	
	5.00 (A2), 5101 TE 2071			(ITU-R BT.656-3) 270 Mb/s	
S-Video output		-	Mini DIN	4-pin (x1)	
Analog audio input	XLR (x2	, CH1/2)		-	
Analog audio output	XLR (x2	, CH1/2)		-	
Analog monitor output		(2, L/R)		Pin Jack (x1)	
Headphone output		k (x1), stereo		Phone Jack (x1)	
Remote control Remote		9-pin remote interface	RS-422A (x1, fem	ale), RS-232C (x1)	
Aux		maintenance)	-		
Reference input		negative (with loop through out)	External s	sync (BNC)	
Time code input		C (x1)		-	
Time code output	BNC	C (x1)		-	
Processor adjustment range					
Video level		3 dB selectable		-	
Chroma level Setup/Black level		3 dB selectable ±210 mV		-	
Chroma phase/hue	±30 IRL/				
System sync phase		50 5 µs			
System SC phase		00 ns		_	
Y/C delay		acam SP playback only)		_	
Digital video performance					
Sampling frequency	Y: 13.5 MHz, R-	Y/B-Y: 6.75 MHz		-	
Quantization		'sample		-	
Error correction	Reed-Solo	omon code		-	
Analog composite recording playback		ain: 2% or less		-	
		hase: 2° or less			
	K-factor (2T pu)	15 ns or less lse): 1.5% or less			
Digital audio performance					
Sampling frequency	48 kHz (synchro	nized with video)		-	
Quantization	16 bits	/sample		-	
Frequency response (0 dB at 1 kHz)	20 Hz to 20 kHz	+0.5 dB/-1.0 dB		-	
Dynamic range (at 1 kHz, emphasis ON)	More th	an 88 dB		-	
Distortion (at 1 kHz, emphasis ON, reference level)	Less tha	n 0.05%	-		
Cross talk (at 1 kHz, between any two channels)	Less tha	n -80 dB		-	
Wow & flutter		surable level		-	
Head room		IB selectable)		-	
Emphasis (ON/OFF selectable in REC mode)	T1=50 μs	, T2=15 μs		-	
Others					
LCD Monitor Display method	-	Active matrix transmission		-	
Size	-	6.4 inches x 1		-	
Picture elements	-	640 x 480 x 3 pixels		-	
Luminance/brightness Built-in speakers	-	Adjustable by knob x 1, monaural		-	
Display		Counter, Servo Lock,		-	
ciopia,		Tape Remain, Battery Remain, etc.			
Audio level meter	– Ch 1, Ch 2 –				
		(indication of Ch 3,4 is also available by switch)			
Supplied accessories	Operation manual (x1), Installation manual (x1)	Operation manual (x1), Installation manual (x1), Shoulder belt (x1)	Operation manual (CD-RC Quick operation guide		
Optional accessories (see page 12, for each item)	DTR-3000 Dynamic Motion Controller, BVR-3 BCT-12SXA/22SXA/32SXA/60SXA/62SXA Betacam	Remote Controller, AC-550/550CE AC Adaptor, SX Cassette (Small), BCT-5CLN Cleaning Cassette		-	
	*Only for DNW-A25WS/A25WSP	ger, BP-M50/M100 Nickel Metal Hydride Battery, Docking Kit, LC-DN220 Carrying Case (Hard)			



Sony Electronics Inc. One Sony Drive Park Ridge, NJ 07656 www.sony.com/professional ©2002 Sony Corporation. All rights reserved. Reproduction in whole or in part without written permission is prohibited. Features, designs and specifications subject to change without notice. All non-metric weights and measures are approximate. Sony, Betacam SX, MPEG IMX, Betacam SP, Betacam, DVCAM, Dynamic Tracking, TruEye, DynaLatitude and Flexicart are trademarks of Sony. All other trademarks are property of their respective owners.