


# Sony Digital Photography Paper



### Paper makes the Picture

Using a printing paper that is both stable and reliable is important for customer satisfaction in your digital photo business. If you thought that protection against environmental factors such as light, heat and humidity was not possible with a digital image from a printer, you haven't experienced the impressive combination of Sony Digital Photography Paper and Sony dye sublimation printing.

It provides not only high picture quality but also picture permanence you expect.


What you get is not just a print out, it's a photograph!



### Sony Photo Printing Technology

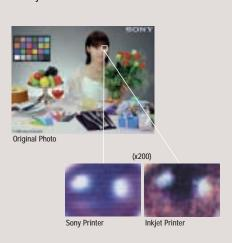
# Dye sublimation printing

Dye sublimation printing is the only method that produces a photo-quality printout. In dye sublimation printing, the ink is converted into a gas to produce



rich colors with a tonal range of up to 256 gradations. With over 16 million different colors available for each printed dot, color reproduction is highly accurate. This is different to other printing methods such an inkjet, which cannot realize gradations in each dot.

As you can see in the examples below, dye sublimation printing method clearly reproduces images of photographic quality when compared to those produced using other printing methods, such as inkjet.



In addition, Sony Digital Photography Paper has been developed to protect the superb picture quality of dye sublimation printing. It uses a totally new type of multi-component laminated coating that is applied to the surface of the paper during the actual printing process. This coating provides highly effective protection to your prints, guarding against the effects of light, heat and humidity.

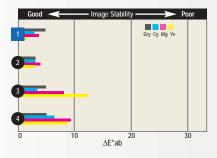
# **Environmentally** friendly

Sony dye sublimation printing technology is also environmental friendly. It does not use liquid chemicals, so there are no problems with chemical waste. This feature makes installation of the printer very flexible. With no drainage required, it can be placed in any convenient location.

### **Interior Lighting Exposure Test**

Tested by using accelerated testing equipment, with fluorescent tubes that are widely used for interior lighting. This testing conditions approx. equal 3 years' exposure to interior lighting, when assuming the average illuminance in the room is 500 Lux, 10 hours per day.

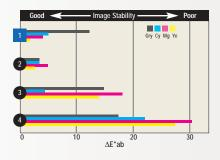
■ Test Condition:	S		
Equipment	Fluorescent tube Fade-o-meter		
	(Toyo Seiki Seisaku-sho, Ltd.)		
Light Source	Toshiba mellow white FL20SS-N/18,		
-	16 tubes		
Black Panel	50°C (122°F)		
Temperature			
Chamber	36° to 38°C (97° to 100°F),		
R.H.Temperature	20% to 25% R.H.		
and Humidity			
Illuminance and	Approx. 1.5 x 104 Lux, for 350 hours		
Operation Time			



### **Sunlight Exposure Test**

Tested by using accelerated testing equipment, with a xenon lamp that has a similar spectrum profile to sunlight through windows. This testing conditions approx. equal 3 to 4 months' exposure to sunlight through a window facing south.

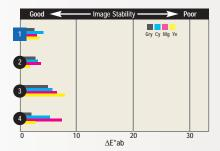
■ Test Condition	s			
Equipment	Atlas Ci 35 Fade-o-meter			
Light Source	Xenon Lamp			
Filters	(Inner) IR absorbing glass			
	(Outer) Soda lime glass			
Black Panel	45°C (113°F)			
Temperature				
Chamber	25°C (77°F), 50% R.H.			
Temperature				
and Humidity				
Illuminance and	Approx. 1.1 x 10 <sup>5</sup> Lux, for 93 hours			
Operation Time				



### **Heat Resistance Test**

Tested in a high temperature environment.

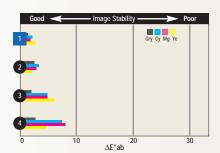
■ Test Conditions	5
Environment	60°C (140°F), 30% R.H., dark place
Time	for 14 days



### **Humidity Resistance Test**

Tested in a high temperature and high humidity environment.

■ Test Conditions
Environment 40°C (104°F), 90% R.H., dark place
Time for 30 days



 $\Delta E^*$ ab is used as the criterion for evaluation in each condition.  $\Delta E^*$ ab is the color difference in  $L^*a^*b^*$  color space of each picture

before and after testing.

ΔE\*ab color differences can be considered to have a high correlation with color differences perceived by human eye.

### **Image Stability**


































#### UPC-741 PRO Self-Laminating Color Printing Pack



UPC-2045 Self-Laminating Color Printing Pack

203.2 x 254 mm

(8 x 10 inches)

Print area:



Paper size: 148 x 100 mm (5<sup>7</sup>/<sub>8</sub> x 4 inches)

Print area: Max. 112 x 84 mm (4<sup>1</sup>/<sub>2</sub> x 3<sup>3</sup>/<sub>8</sub> inches)

#### UPC-747 PRO Self-Laminating Color Printing Pack



72 sheets of print pap Paper size: 222 x 322.4 mm (8 ³/4 x 12 ³/4 inches) Print area: 216 x 297 mm (8 ⁵/8 x 11 ³/4 inches)

### UPC-2040A (for ID photo application) Self-Laminating Color Printing Pack




Paper size: 148 x 100 mm (5 1/s x 4 inches)

Print area: Max. 112 x 84 mm

(4 1/2 x 3 3/8 inches)

#### UPC-540 Self-Laminating Color Printing Pack



Features of UPC-2040A



(71/4 x 51/8 inches)

### A choice of print finish

With Sony Digital Photography Paper, you have the choice of a glossy, matte, texture and non-glare finish to your prints, depending upon your preference or that of your customer.

Size	Model	Printer	Glossy	Matte	Texture	Non-glare
Letter	UPC-741 PRO	UP-D70AP/UP-D700	•	•	•	•
A4 Plus	UPC-747 PRO	UP-D70AP/UP-D700	•	•	•	•
A5	UPC-540	UP-D50	•	•	•	
A6	UPC-2045	UPX-C21/UP-D2600	•	•	•	

### **Printing time**

Size	Model	Printer	Printing time
Letter	UPC-741 PRO	UP-D70AP/UP-D700	115 seconds
A4 Plus	UPC-747 PRO	UP-D70AP/UP-D700	130 seconds
A5	UPC-540	UP-D50	40 seconds
A6	UPC-2040A	UPX-C21/UP-D2600	97 seconds
A6	UPC-2045	UPX-C21/UP-D2600	70 seconds









### Distributed by

Sony Electronics Inc. One Sony Drive Park Ridge, NJ 07656 www.sony.com/printbysony © 2001 Sony Corporation. All rights reserved.

Reproduction in whole or in part without written permission is prohibited.

Features and specifications are subject to change without notice.

All non-metric weights and measures are approximate.

Sony is a registered trademark of Sony Corporation.

All other trademarks are the property of their respective owners.