

MOTORIZED HIGH SPEED DOME CAMERA SYSTEM

- UNI-D12SI: 6" indoor type, surface mount w/Tinted lower dome
- HIGH SPEED DOME UNI-D12FI: 6" indoor type, flush mount w/Tinted lower dome
 - Sony camera module w/integrated 12X optical zoom
 - I/3" Super HAD[™] CCD sensor for excellent low light performance
 - More than 460 TV lines of horizontal resolution
 - 360° continuous pan
 - Integrated RS-422 receiver for twisted pair control
 - Quick release mechanism for easy installation or service
 - Variable speed manual control via UNI-TCTL1, from 1° to 80° per second
 - 32 presets at speeds of up to 400° per second
 - UniTour[™] Camera Operation
 - 1 lux color sensitivity









MOTORIZED HIGH SPEED DOME CAMERA SYSTEM UNI-D12SI/UNI-D12FI SERIES

UNIDOME[™] MOTORIZED DOME CAMERAS AND ACCESSORIES.

UNI-D12SI and UNI-D12FI are motorized high speed dome camera systems. They incorporate a 12x zoom, high resolution, and high sensitivity auto-focus color camera with a pan and tilt assembly that allows 360° continuous pan with a built in receiver. The result is a surveillance dome camera system that can be configured to perfectly fit your needs.

- Integrated high-speed dome system-ready to install
- Indoor Flush and Pendant models
- Auto-focus camera with 12x optical zoom lens
- 360° continuous pan, 90° tilt
- Pan and tilt speeds up to 400° per second
- Quick release mechanism with safety catch
- Twisted pair control
- Nonvolatile memory
- 32 programmable presets
- 16 preset titles

UNI-TR1 DEVICE INTERFACE MODULE



- Interface to HSR-2, VCR and Multiplexer
- 9 VDC / 12 VAC power
- DIP switch addressable
- One unit required for each device

UNI-DD1 RS-422 DATA DISTRIBUTION UNIT

- RS-422 data distributor
- Required when data signal is routed in star configuration



- 1 input X 16 outputs
- 9 VAC / 12 VDC input power

UNI-APM1 POLE MOUNT ADAPTOR WITH 30" STRAPS



- Designed for installing Domes on round utility poles
 - Mates with
 - wall-mount bracket
 - Can also be used to mount outdoor power supply
- Heavy-duty
- aluminum construction
- Install with bolts or metal straps
- Includes mounting hardware for wall-mount bracket
- Includes stainless steel straps

UNI-SM1 SWING ARM MOUNT, OUTDOOR

- Designed for mounting UniDome on roof parapet
- Extends dome 35 inches from wall
- Allows full 360° roof top viewing
- All aluminum construction
- Swivel base for safe dome access
- Built-in cable junction box
- Pre-wired for easy installation

UNI-AWM1 WALL MOUNT BRACKET

- Easy-to-install wall mount
 Attractive ABS construction
 Supports up to 35lbs.
 Removable cover for easy cable connections
- Mates with pole, roof, and cornermount adapters

UNI-AFCK1 6" CEILING MOUNT RING FOR HARD DROP CEILINGS, FLUSH MOUNT INDOOR

- Designed for installing flush-mount domes in non-removable false ceilings
- Allows complete installation from below ceiling
- Mounting hardware included

NI-ADCK1 6" WHITE DROPPED CEILING PANEL (2' X 2'), FLUSH MOUNT INDOOR

- Designed for installing flush-mount domes in suspended ceilings
 Outside dimensions
 - Outside dimensions 24" X 24"
 - Mounting holes predrilled
 - 24 gauge steel construction
 - White enamel finish
 - Mounting hardware included
 - Paintable

UNI-ATBKI T-BAR SUPPORT KIT FOR DROPPED CEILINGS, FLUSH MOUNT INDOOR

- Suspended ceiling installation kit for flush-mount domes
- Used with existing ceiling tile
- Distributes weight to T-bar supports



Mounting hardware included

UNI-APSI1 INDOOR POWER SUPPLY - 8 ISOLATED 24 VAC,1AMP TAPS FOR INDOOR MODELS



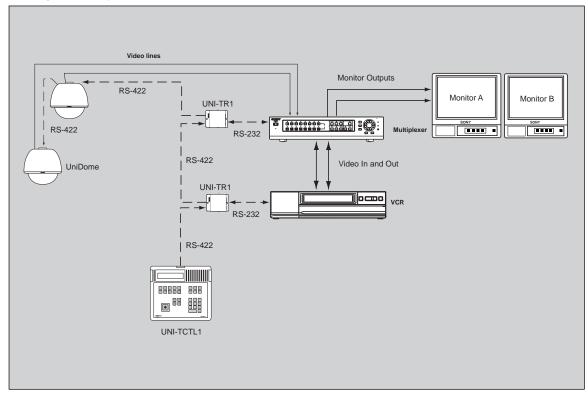
Resettable fuse for each output

Rack-mount option

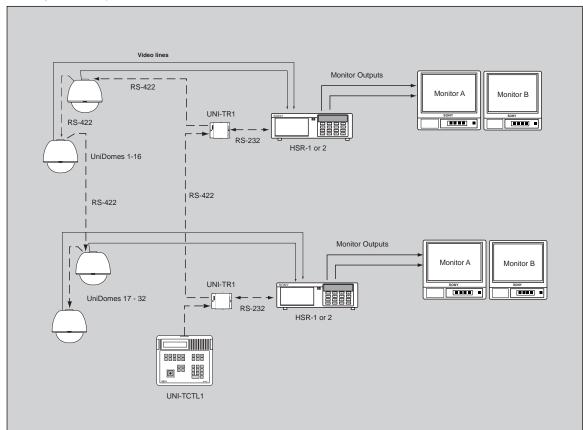
*Note-Do not use for UniDomes with heater-and-fan option.

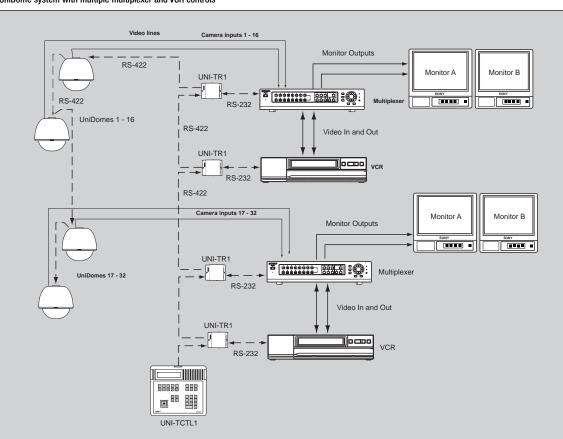
INSTALLATION EXAMPLES



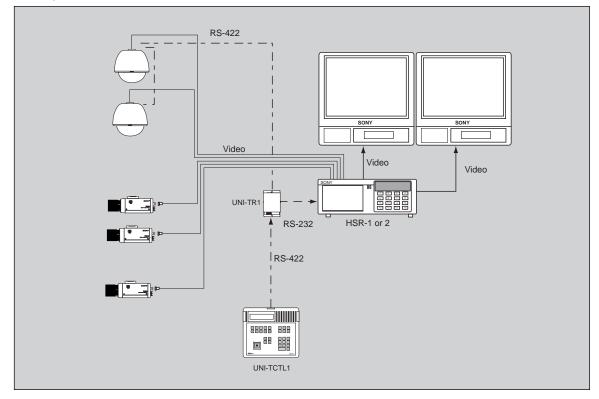


UniDome system with multiple HSR units





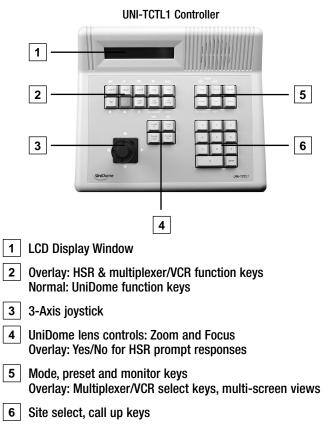
UniDome system with multiple multiplexer and VCR controls



UniDome system with HSR control

UNI-D12SI/ UNI-D12FI SERIES

MOTORIZED HIGH SPEED DOME CAMERA SYSTEM



UNIDOME VARIABLE SPEED CONTROLLER KEYPAD WITH 3-AXIS JOYSTICK, UNI-TCTL1

- Pan/Tilt Control with 3 Axis Joystick Controls up to 511 UniDome Cameras
- Mode Functions allow Control of Sony Multiplexers and Time Lapse VCRs via Optional UNI-TR1 Device Interface Module
- Allows Remote Control of Sony HSR-1/1 and HSR-2 Digital Recorders via Optional UNI-TR1 Device Interface Module

SONY

Sony Security Systems Broadcast and Professional Company 1 Sony Drive Park Ridge, New Jersey 07656-8003 TEL: (201) 358-4954 • FAX: (201) 358-4927 Printed in U.S.A. 03/01 S-UNI-D12SI/D12FI

- Multi-Screen View Mode Selections for Sony Multiplexers and HSR Series Recorders
- Variable Speed Control of UniDome Cameras
- Liquid Crystal Display for Easy Setup and Operation
- Programmable Nonvolatile Memory

SPECIFICATIONS

UNI-D12SI/UNI-D12FI

Imaging device: 1/3" Super HAD™ CCD Sensor Picture elements: 768 (H) x 494 (V) Signal format: NTSC Sync system: Internal/External Horizontal resolution: Better than 460 lines Lens: 12X Zoom f=5.4 - 64.8mm; F1.8 to F2.7, auto iris Min. sensitivity: 1 lux (F1.8) at 50 IRE S/N: Better than 48dB White balance: Auto Video output: Composite 1.0Vp-p, sync negative Input voltage: AC 24V, 60Hz Power consumption: 16VA for both models Control signal: RS-422, 4800 baud Connectors: VIDEO: BNC x 1 CONTROL: Terminal strip POWER: Terminal strip Weight: 4.9 lbs Construction: PAN/TILT: 0.125" aluminum frame HOUSING: ABS plastic LOWER DOME: 0.06" Acrylic Finish: INDOOR: Black OUTDOOR: Black Interior, white exterior PAN/TILT: Black anodized CAMERA: Black DOME: Tinted for both models Pan Travel: 360 degrees Tilt Travel: 90 degrees Speed: MANUAL: 1 - 80° per second, Variable PRESET: Up to 400° per second, 200° per second average point to point Optical light loss: Clear dome: Negligible Tinted: 1/2 f-stop Standard Accessories: UNI-SD6: Tinted lower dome Optional Accessories: UNI-D18SO: Clear lower dome UNI-TCTL1: Variable speed keypad w/ 3 axis joystick UNI-TR1: Interface module (RS-422 to RS-232C) for HSR-1/2; YS-DX516/416, SVT-40E/168E/168/S480ES UNI-AWM1: Wall mount bracket UNI-APS11: Indoor, 24V AC x 8 power supply

UNI-AFCK1: Hard ceiling ring for indoor installations

UNI-DD1: RS-422 data distributor, 16 outputs

UNI-ADCK1: Drop ceiling panel UNI-ATBK1: T-bar ceiling kit

© 2001 Sony Electronics Inc. All rights reserved. Reproduction in whole or in part without written permission is prohibited. Features and specifications are subject to change without notice. All non-metric weights and measures are approximate. Sony, Super HAD, UniDome and UniTour are registered trademarks of Sony.

