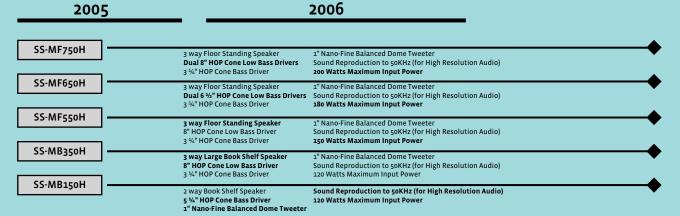
SONY

Speakers and Components

Sony Hi-Fi Traditional Floor and Book Speaker Transition Chart



Sony Center Channel and Surround Speaker Transition Chart

200	2006	
SS-CN550H	2 Way 3 Driver Center Channel Speaker Sound Reproduction to 50KHz (for High Resolution Audio)	•
SS-CR350	Dual 5 %" HOP Cone Mid Bass Driver 150 Watts Maximum Input Power 1" Nano-Fine Balanced Dome Tweeter	<u> </u>
33 61330	3 Channel Completer Package (includes Rear and Center Channel) 120 Watts Maximum Input Power (Center Channel) Center Includes Dual 4 3/4" Drivers with 1" Tweeter 110 Watts Maximum Input Power (Rear Speakers) Rear Speaker Includes 4 3/4" Full Range Driver	

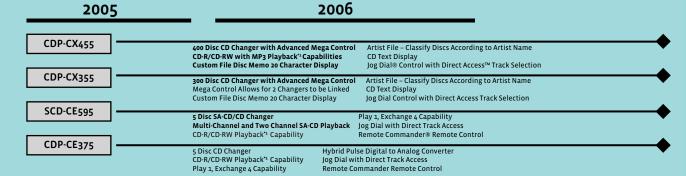
Sony Hi-Fi Powered Subwoofer Transition Chart

2005		2006	
SA-WX700			
3A-WX/00	250 Watt Powered Subwoofer Dual 10" Woofers	Push-Pull Design in a Closed Cabinet Variable High Cut frequency 50Hz-200Hz	
SA-WM500	Frequency Response 20Hz-200Hz		•
	150 Watt Powered Subwoofer 12" Woofer Driver Frequency Response 24Hz-170Hz	Bass Reflex Cabinet Variable High Cut frequency 50Hz-200Hz	·
SA-WM250 ———	100 Watt Powered Subwoofer		•
	8" Woofer Driver Bass Reflex Cabinet		

SONY

Speakers and Components

Sony CD Player, SA-CD and Mega Changer Transition Chart



Sony Analog and Digital Recorder Transition Chart

2005	
DCD Wasse	
RCD-W500C	5-CD / Dual Deck with 4X High Speed Dubbing High Speed Finalizing Records CD-R's and CD-RW's CD Text Entry
	Records CD-R's and CD-RW's CD Text Entry Super Bit Map® Recording (for analog inputs) MP3 Playback Capable
MDS-JE480	MiniDisc Player and Recorder Time Machine Recording (6 second buffer)
	ATRAC® Digital Playback and Recording (Type S) Jog Dial for track selection, text entry and editing MiniDisc Long Play (for up to 4X recording capacity)
TC-WE475	
1211-473	Dual Cassette Recorder Dolby B/C Noise Reduction High Speed Dubbing Dolby HX Pro Noise Reduction

Sony Turntable Transition Chart

2005

2005		006	
DC I Varoli			
PS-LX350H	Fully Manual Turntable	S Shaped Tone Arm	lacksquare
	Full size Aluminum Platter Servo Speed Control with Strobe	Supplied Moving Magnet Cartridge	
DC I Varall	Servo Speed Control With Strobe		
PS-LX250H	Fully Automatic Turntable	Static Balance Tone Arm	
	Built in Phono Pre Amp	Convenient Front Mounted Controls	
	33 1/3 and 45 RPM Speeds	Supplied Moving Magnet Cartridge	

SONY®

Speakers and Components



Sony offers the greatest variety of legacy audio components in the industry, with strong offerings from CD, CD Recording and tape, while it continues provide innovation in the area of speakers. With the expansion of our innovative line of flat panel matching speakers we provide the ideal match to Bravia™ and Grand Wega™ series Television Sets. Sony will continue to build upon its' heritage in the legacy audio business while looking to the future in its' loudspeaker offerings.









SONY

Speakers and Components

SA-FT1H 5.1 Speaker System

Flat Panel Speakers to match your Flat Panel Television



The SA-FT1H 5.1 Channel Speaker Package is designed to match the cosmetic of today's flat panel televisions (looks great with BRAVIA™ TV). Its' unique flat driver technology allows for speaker cabinets that are much thinner than traditional designs but makes no compromise when it comes to performance. Power handling of 110 watts matches every receiver in Sony's home audio component line making them an ideal theater solution. Wall mountable right out of the box it could not be more simple to match a flat panel TV. Unique Slim Center Channel allows for the center to be placed on top of advanced microdisplay sets (like a Grand WEGA™ TV).

Key Features/Selling Points

- Flat Panel Design
- · Slim Center Speaker
- High Power Handling-With 110 Watts of power handling this speaker package can be used with all of our Receivers including the STR-DG500, STR-DG600, STR-DG800, and the STR-DG900.
- 120 Watt Amplified Subwoofer



Key Technology Stories

Flat Panel Design—Slim profile speaker cabinets create the perfect match for today's flat panel televisions.

Slim Center Speaker—With specially developed driver technology the Slim Center Channel can be placed on top of advanced microdisplays (like a Grand WEGA™ TV) where traditional speakers would not fit.

SA-CD Playback—Musicians, recording engineers, magazine reviewers and audiophiles agree. Super Audio CD brings you closer to music in its most natural form, compared to conventional digital sources.

Nano Fine Tweeter—Specially developed Tweeter designed to reproduce the demanding high frequency content of high resolution audio.

SONY

Speakers

Center Channel Speaker

SS-CN550H



• Enhanced HOP Dual 5 1/4" Drivers with

- Nano-Fine® Balanced Dome Tweeter Rated to 50 kHz
- 150W Maximum POWER HANDLING
- 8 ohm Speaker IMPEDANCE

Key Features/Selling Points

Supplied Speaker Cables and Protective

SS-CR350

Center and Rear Speaker Package • Center Includes Dual 4 3/4" Drive with



Key Features/Selling Points

- 1" Tweeter
- Nano-Fine® Balanced Dome Tweeter Rated to 50 kHz (Only for Center) Rear Speaker Includes 4 3/4" Full-Range
- 120W Maximum POWER HANDLING
- 110W Maximum POWER HANDLING
- Supplied Speaker Cables and Protective

SS-MB150H

Book Shelf Speaker



- 1" Nano-Fine® Balanced Dome Tweeter

- Frequency Range 80Hz 50kHz

SS-MB350H **Book Shelf Speaker**



SS-MF550H

Floor Standing Speaker



Key Features/Selling Points

(Surround)

- 2 Way, 2 Driver Book Shelf Speaker
- 5 1/4" Enhanced H.O.P. Cone Bass Driver
- Sound Reproduction to 50 kHz (for High
- 120W Maximum Input Power

Key Features/Selling Points

- 3 Way, 3 Driver Book Shelf Speaker
- 8" Enhanced H.O.P. Cone Bass Driver
- 3 1/4" Enhanced H.O.P. Cone Mid Driver • 1" Nano-Fine® Balanced Dome Tweeter
- ◆ 120W Maximum Input Power
- ◆ Frequency Range 50Hz 50kHz



Key Features/Selling Points

◆ 1" Nano-Fine® Balanced Dome Tweeter

- ◆ 150W Maximum Input Power
- Screw Type Binding Posts
- 3 Way, 3 Driver Floor-Standing Speaker • 8" Improved H.O.P. Cone - Bass Driver
- 3 1/4" Improved H.O.P. Cone Mid Driver
- Frequency Range 45Hz 50kHz

SS-MF650H

Floor Standing Speaker



SS-MF750H

Floor Standing Speaker



SA-WM250

Center Channel Speaker



SA-WM500

SA-WX700

250 Watt Active Subwoofer

150 Watt Active Subwoofer



Key Features/Selling Points

Key Features/Selling Points

• 3 Way, 4 Driver Floor-Standing Speaker

• Dual 6 1/2" Enhanced H.O.P. Cone - Bass

• 3 1/4" Enhanced H.O.P. Cone - Mid Driver

• 1" Nano-Fine® Balanced Dome Tweeter

3 Way, 4 Driver Floor-Standing Speaker

• 1" Nano-Fine® Balanced Dome Tweeter

• 3 1/4" Enhanced H.O.P. Cone - Mid Driver

• 180W Maximum Input Power

• Frequency Range 40Hz - 50kHz

Screw Type Binding Posts

Key Features/Selling Points

• 200W Maximum Input Power

Frequency Range 35Hz - 50kHz

• Dual 8" Enhanced H.O.P. Cone - Bass

Screw Type Binding Posts

Key Features/Selling Points

Built-In Amplifier with 100 Watts

Advanced Bass Reflex Design

• 8" Long-Throw Driver

Video Shielded Speakers

Level Control

 Built-In Amplifier with 150W into 6 ohms from 20 Hz-200 Hz at 0.7% THD

Line-Level and Speaker-Level Inputs

- Bass Reflex Design
- 12" Driver
- FREQUENCY RESPONSE 24-170Hz
- RCA Line Output for Additional Subwoofer
- Level Control
- PHASE Switch

Key Features/Selling Points

- Built-in Digital Amplifier with 250 Watts into 3 ohms from 20 Hz 200 Hz at 0.8% THD
- Dual 10" Drivers
- Variable High-Cut Frequency Control 50
- FREQUENCY RESPONSE 20 200 Hz
- Low Boost Function
- Push-Pull Design in Closed Cabinet
- Level Control and PHASE Invert Switch

Components

SONY

CDP-CE375

Compact Disc Player



• CD-R/RW Playback Capability1

• 5 Disc CD Changer

Key Features/Selling Points

- Play 1, Exchange 4 Capability
- Hybrid Pulse D/A Converter
- Jog Dial® Control with Direct Access™ Track Selection
- Headphone jack
- Remote Commander® Remote Control

SCD-CE595 **Key Features/Selling Points**

Super Audio CD Player



Optical and Digital Outputs for CD

Unbalanced Audio Output

Fixed Line Output

- Off Center Insulator Feet Multi-Channel Super Audio CD
- Playback Capability CD/CD-R/CD-RW Playback Capability
- Multi-Channel Direct Stream Digitial[®]

CDP-CX355 Key Features/Selling Points

300 Disc MegaStorage® CD



Control (Up to 300 Additional Discs Changer with optional second player)

- CD-R/RW Playback Capability¹
 - Mega Control Allows X-Fade Play/
 - No-Delay Play Between Changers

• 300 Disc CD Changer w/Advanced Mega

- ◆ Custom File™ Disc Memo™ display 20 Characters
- CD Text Display
- Jog Dial Control with Direct Access Track Selection

CDP-CX455 Key Features/Selling Points

- 400 Disc MegaStorage® CD ◆ 400 Disc CD Changer w/Advanced Mega Control (Up to 400 Additional Discs) Changer
 - CD-R/RW with MP3 Playback Capability¹ Mega Control Allows X-Fade Play/
 - No-Delay Play Between Changers ◆ Custom File™ Disc Memo™ display 20 Characters
 - Artist File Classify Discs According to Artist Name
 - CD Text Display

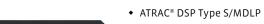
TC-WE475 Key Features/Selling Points Tape Cassette Recorder

- High Speed Dubbing Tape Deck
- Dolby® B/C Noise Reduction • Dual Auto Reverse, Full Logic Feather
- Touch Operation Automatic Record Level
- Dolby® HX Pro® Circuitry

MDS-JE480

MiniDisc Player/Recorder

Compact Disc Player/



Hybrid Pulse DAC 24 Bit

MD Player/Recorder

Remote Commander® Remote Control • MD Long Play (MDLP) Modes - Up to 4x's

Key Features/Selling Points

- Normal Capacity Time Machine Recording with 6-Second
- **Buffer Memory** Jog Dial Control for Track Selection, Text
- Digital Record Level Control

RCD-W500C Key Features/Selling Points

- Records CD-Recordable and CD-ReWritable Discs1
- CD, CD-R, CD-RW, MP3 Playback

• 5-CD/Dual Deck with 4x High Speed

- SBM Super Bit Mapping® Recording
- High Speed Finalizing CD Text Entry
- Gold Plated Audio Terminals
- Optical Digital Input and Output
- Headphone jack with Volume Control

PS-LX250H **Key Features/Selling Points**



- 33 1/3 and 45 rpm Speeds
- Built In Phono Preamp Static Balance Tonearm
- Convenient, Front Mounted Controls Supplied Moving Magnet Phono
 - Cartridge • Belt Drive System

PS-LX350H



Stereo Turntable System • Fully Manual Operation

 Pitch Control • Full Sized Aluminum Platter

Servo Speed Control

S Shaped Tonearm

Key Features/Selling Points

- 33 1/3 and 45 rpm Speeds
- Supplied Moving Magnet Phono Cartridge
- Servo Speed Control with Strobe

