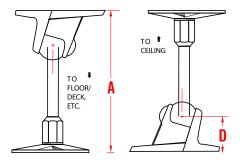


STX MOUNTS

CEILING/WALL/FLOOR TO TOP/BACK/SIDE/BOTTOM

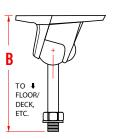
STX-MP ST WITH OPTIONAL MOUNTING PLATE

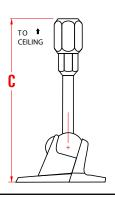


STX-PA

ST WITH OPTIONAL PIPE ADAPTER

STX ST EXTENDED LENGTH





TECHNICAL SPECIFICATIONS			
(Model number indicates weight capacity of the model in pounds)			
20.5 STX			
A	6 5/8"	168.30mm	
В	6 1/2"	165.10mm	
C	7 1/2"	190.50mm	
D	1 3/4"	44.50mm	
30.0 STX			
A	7 1/8"	181.00mm	
В	7.00"	177.80mm	
C	8 1/4"	209.60mm	
D	2 1/16"	52.40mm	
60.0 STX			
A	9 1/2"	241.30mm	
В	9 3/8"	238.10mm	
C	10 1/2"	266.70mm	
D	2 5/8"	66.70mm	
120.0 STX			
A	12 1/2"	317.50mm	
В	12 1/2"	317.50mm	
C	13 3/4"	349.30mm	
D	3 7/16"	88.90mm	
240.0 STX			
A	16.00"	406.40mm	
В	15.00"	381.00mm	
C	16 7/8"	428.60mm	
D	4 1/4"	111.10mm	



The STX Mounts are longer versions fo the ST Mount and gives enclosures broader horizontal and vertical coverage ranges.

PROFESSIONAL OMNIMOUNTS PART#: STX MOUNTS