

"U" Bracket Mount Model WU-17

What 's the function?

Simple, reliable mount for walls and ceilings that allows tilt adjustment. Circular pads isolate speaker from bracket and protect speaker finish. Slots allow optional insertion of additional position-locking screws.

What makes it so easy to install?

Quick three-phase installation by one technician.

- 1. Wall half attaches with a minimum of eight drive screws into a solid wood substrate or four lag screws into wood studs, joists or framing members. 16" centers match studs when available.
- 2. Speaker dropped into slots between pre-installed washers.
- 3. Angle is set by tightening mounting screws and inserting optional locking screws.

What 's the rated load?

Mounts objects up to 100 lbs. on walls and ceilings.

Where and how would I use it?

- Pre-angled or 0° box construction speakers, or any object where horizontal mounting with fully adjustable down angle is desired.
- Optional Rear Isolation Pad (Model ISO 17) available.

Why did OmniMount create Utility Hardware?

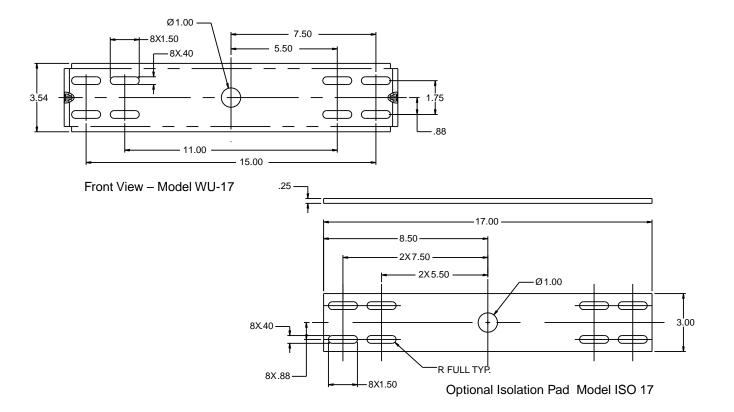
- The original, highly adjustable, OmniMount clamp-and-ball assembly is a "do-everything" product-- for many applications, just what you need.
- Utility Hardware gives you *only* what you need for applications where functions can be more limited.



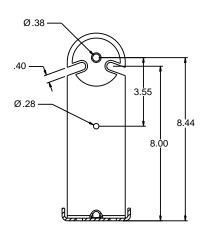
OmniMount 's Utility Hardware provides

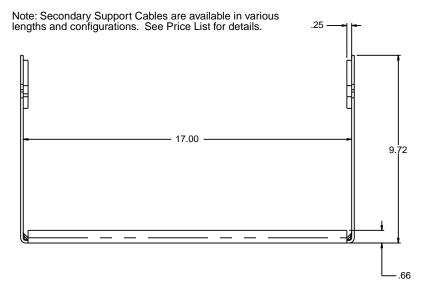
- Highly engineered design-- exceeds industry load standards. Testing data available on request.
- Efficient material use means mounts that weigh less.
- High levels of quality and safety: high load ratings.
- Simple, fast installation.
- Extremely competitive overall cost.

The total package equals superior value!



"U" Bracket Mount Model WU-17





Specifications subject to change without notice



Key Points of Competitive Difference OmniMount Products vs The Competition

Quality and Safety T esting

• An industry benchmark... All OmniMount metal mount components are deburred and powder coated. Tubular parts with an attached polymer ball are finished with a heavy-duty baked-on paint.

• All OmniMount products are tested in accordance with UL[®] Standard 1678 to exceed a minimum of four times the rated load. In many cases where we actually exceed this standard, our working load rating is based on many other factors, including field use information accumulated over years of practice by our broad customer base including contractors and professional installers.

• We are so confident of our total quality that we invite and welcome direct comparisons.

Packaging, Shipping, W eight and Freight

• Best packaging in the industry to ensure that products arrive clean and complete to the job site and stay complete until installation... We will also support special packing needs that work with your project flow.

• OmniMount's Utility Hardware maximizes functionality and safety while minimizing weight. The reduced weight reduces freight cost and makes installation easier. Drop-shipping to specific job sites is available.

• We have found some of our competitors' hardware to be excessively heavy for the task (Heavier is not necessarily better, stronger or safer). If you use over-designed mounts you will often pay a penalty in higher component cost, higher shipping cost and slower installation. All this adds up to a higher *total* cost of installation.

OmniMount's mission is to provide complete mounting solutions, not just mounting brackets.

ITEM # 1000265

Manufacturers and Marketers

• Many of our competitors outsource fabrication to job shops without fabricating anything themselves. This adds more cost with less control of quality. We design, engineer, test and manufacture in our own facility. OmniMount has made significant investments in people, facilities and equipment to be the leader in the mounting business for the "long haul."

• OmniMount is a real manufacturer, not just a marketer. In addition to standard products, our design experience and factory engineering support mean rapid response to your needs for application help as well as any requirements for customization.

The "Industry Standard"

• The OmniMount standard for hole center spacing has been adopted by major speaker manufacturers as well as our competitors. Without actually stating it, most of our competitors acknowledge that OmniMount is the industry standard for mounting speakers.

Communication and Customer Service

• We have digital and voice communications that support the coordination and efficiency of the entire business process from end-to-end... Sales... Customer Service... Scheduling... Production... Shipping... Technical support... Electronic Data Interchange.



OmniMount Systems, Inc.

The Pointe at South Mountain 8201 South 48th Street Phoenix, Arizona 85044-5355 Voice: 480.829.8000 Fax: 480.756.9000 email: hdqrs@omnimount.com

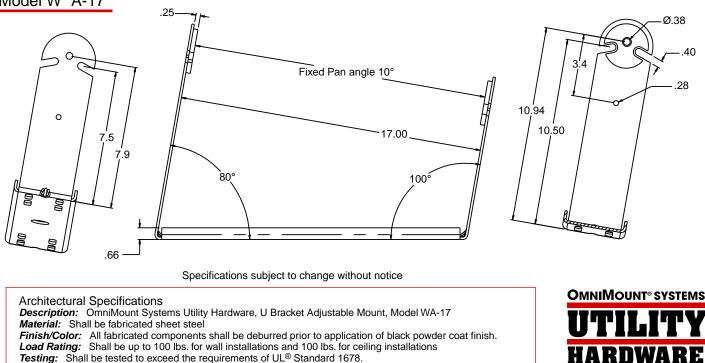


OmniMount[®] systems

RDWA

"U" Bracket Mount Model W A-17

Note: Secondary Support Cables are available in various lengths and configurations. See Price List for details.



Testing: Shall be tested to exceed the requirements of UL® Standard 1678.

Net Weight Each Unit: 5 Lbs.

Key Points of Competitive Difference OmniMount Products vs The Competition

Quality and Safety T esting

 An industry benchmark... All OmniMount metal mount components are deburred and powder coated. Tubular parts with an attached polymer ball are finished with a heavy-duty baked-on paint.

 All OmniMount products are tested in accordance with UL[®] Standard 1678 to exceed a minimum of four times the rated load. In many cases where we actually exceed this standard, our working load rating is based on many other factors, including field use information accumulated over years of practice by our broad customer base including contractors and professional installers.

· We are so confident of our total quality that we invite and welcome direct comparisons.

Packaging, Shipping, W eight and Freight

 Best packaging in the industry to ensure that products arrive clean and complete to the job site and stay complete until installation... We will also support special packing needs that work with your project flow.

OmniMount's Utility Hardware maximizes functionality and • safety while minimizing weight. The reduced weight reduces freight cost and makes installation easier. Drop-shipping to specific job sites is available.

 We have found some of our competitors' hardware to be excessively heavy for the task (Heavier is not necessarily better, stronger or safer). If you use over-designed mounts you will often pay a penalty in higher component cost, higher shipping cost and slower installation. All this adds up to a higher total cost of installation.

OmniMount's mission is to provide complete mounting solutions, not just mounting brackets.

Item # 1000266

Manufacturers and Marketers

 Many of our competitors outsource fabrication to job shops without fabricating anything themselves. This adds more cost with less control of quality. We design, engineer, test and manufacture in our own facility. OmniMount has made significant investments in people, facilities and equipment to be the leader in the mounting business for the "long haul."

• OmniMount is a real manufacturer, not just a marketer. In addition to standard products, our design experience and factory engineering support mean rapid response to your needs for application help as well as any requirements for customization.

The "Industry Standard"

• The OmniMount standard for hole center spacing has been adopted by major speaker manufacturers as well as our competitors. Without actually stating it, most of our competitors acknowledge that OmniMount is the industry standard for mounting speakers.

Communication and Customer Service

 We have digital and voice communications that support the coordination and efficiency of the entire business process from end-to-end... Sales... Customer Service... Scheduling... Production... Shipping... Technical support... Electronic Data Interchange.



OmniMount Systems, Inc. The Pointe at South Mountain 8201 South 48th Street Phoenix, Arizona 85044-5355 Voice: 480.829.8000 Fax: 480.756.9000 email: hdqrs@omnimount.com







"U" Bracket Mount Model W A-17

What 's the function?

Simple, reliable mount for walls and ceilings that allows tilt adjustment. One longer leg provides aiming towards a portion of room. Circular pads isolate speaker from bracket and protect speaker finish. Slots allow optional insertion of additional position-locking screws.

What makes it so easy to install?

Quick three-phase installation by one technician.

- Wall half attaches with a minimum of 8 drive screws into a solid wood substrate or 4 lag screws into wood studs or framing members. 16" centers match studs when available.
- 2. Speaker dropped into slots between pre-installed washers.
- 3. Angle is set by tightening mounting screws and inserting optional locking screws.

What 's the rated load?

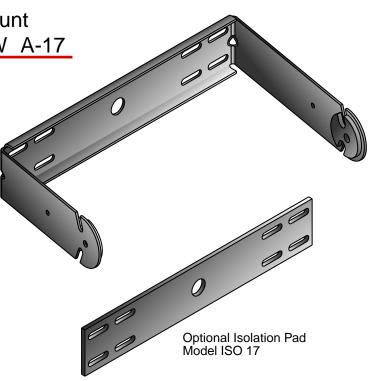
Mounts objects up to 100 lbs. on walls and ceilings.

Where and how would I use it?

- Pre-angled or 0° box construction speakers, or any object where horizontal mounting with fully adjustable down angle is desired. Mount has a fixed pan angle of 10°
- Optional Rear Isolation Pad (Model ISO 17) available.

Why did OmniMount create Utility Hardware?

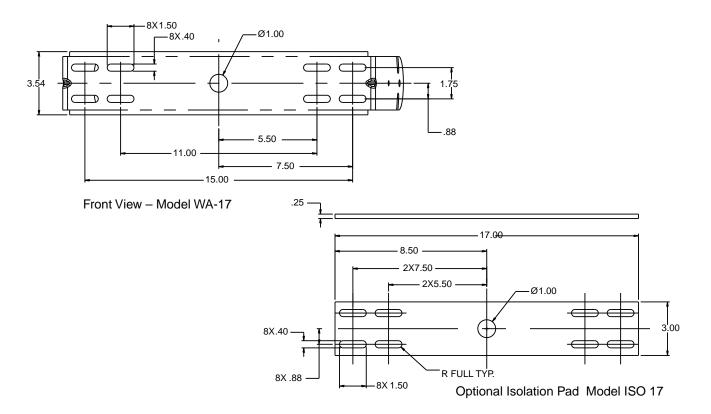
- The original, highly adjustable, OmniMount clamp-and-ball assembly is a "do-everything" product-- for many applications, just what you need.
- Utility Hardware gives you *only* what you need for applications where functions can be more limited.



OmniMount 's Utility Hardware provides

- Highly engineered design-- exceeds industry load standards. Testing data available on request.
- Efficient material use means mounts that weigh less.
- High levels of quality and safety: high load ratings.
- Simple, fast installation.
- Extremely competitive overall cost.

The total package equals superior value!



OMNIMOUNT® SYSTEMS



"U" Bracket Mount Model WU-19

What 's the function?

Simple, reliable mount for walls and ceilings that allows tilt adjustment. Circular pads isolate speaker from bracket and protect speaker finish. Slots allow optional insertion of additional position-locking screws.

What makes it so easy to install?

Quick three-phase installation by one technician.

- 1. Wall half attaches with a minimum of eight drive screws into a solid wood substrate or four lag screws into wood studs, joists or framing members. 16" centers match studs when available.
- 2. Speaker dropped into slots between pre-installed washers.
- 3. Angle is set by tightening mounting screws and inserting optional locking screws.

What 's the rated load?


Mounts objects up to 100 lbs. on walls and ceilings.

Where and how would I use it?

- Pre-angled or 0° box construction speakers, or any object where horizontal mounting with fully adjustable down angle is desired.
- Optional Rear Isolation Pad (Model ISO 17) available.

Why did OmniMount create Utility Hardware?

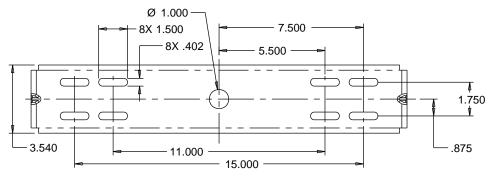
- The original, highly adjustable, OmniMount clamp-and-ball assembly is a "do-everything" product-- for many applications, just what you need.
- Utility Hardware gives you only what you need for applications where functions can be more limited.



OmniMount 's Utility Hardware provides

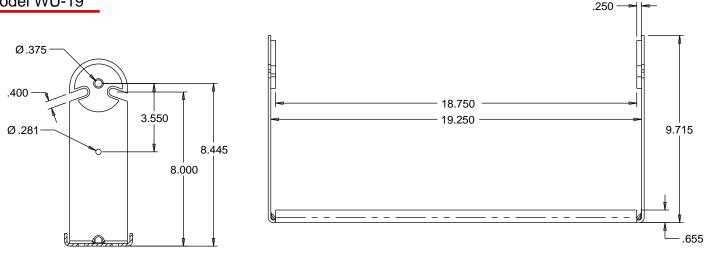
- Highly engineered design-- exceeds industry load standards. Testing data available on request.
- Efficient material use means mounts that weigh less.
- High levels of quality and safety; High load ratings.
- Simple, fast installation.
- Extremely competitive overall cost.

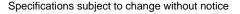
The total package equals superior value!



Front View - Model WU-19

Note: Secondary Support Cables are available in various lengths and configurations. See Price List for details.





Architectural Specifications Description: OmniMount Systems Utility Hardware, U Bracket Adjustable Mount, Model WU-19 Material: Shall be fabricated sheet steel Finish/Color: All fabricated components shall be deburred prior to application of black powder coat finish. Load Rating: Shall be up to 100 lbs. for wall installations and 100 lbs. for ceiling installations Testing: Shall be tested to exceed the requirements of UL" Standard 1678. Net Weight Each Unit: 5.3 Lbs.

Key Points of Competitive Difference OmniMount Products vs The Competition

Quality and Safety T esting

• An industry benchmark... All OmniMount metal mount components are deburred and powder coated. Tubular parts with an attached polymer ball are finished with a heavy-duty baked-on paint.

• All OmniMount products are tested in accordance with UL Standard 1678 to exceed a minimum of four times the rated load. In many cases where we actually exceed this standard, our working load rating is based on many other factors, including field use information accumulated over years of practice by our broad customer base including contractors and professional installers.

• We are so confident of our total quality that we invite and welcome direct comparisons.

Packaging, Shipping, W eight and Freight

• Best packaging in the industry to ensure that products arrive clean and complete to the job site and stay complete until installation... We will also support special packing needs that work with your project flow.

• OmniMount's Utility Hardware maximizes functionality and safety while minimizing weight. The reduced weight reduces freight cost and makes installation easier. Drop-shipping to specific job sites is available.

• We have found some of our competitors' hardware to be excessively heavy for the task (Heavier is not necessarily better, stronger or safer). If you use over-designed mounts you will often pay a penalty in higher component cost, higher shipping cost and slower installation. All this adds up to a higher *total* cost of installation.

OmniMount's mission is to provide complete mounting solutions, not just mounting brackets.

ITEM # 1000427

Manufacturers and Marketers

• Many of our competitors outsource fabrication to job shops without fabricating anything themselves. This adds more cost with less control of quality. We design, engineer, test and manufacture in our own facility. OmniMount has made significant investments in people, facilities and equipment to be the leader in the mounting business for the "long haul."

• OmniMount is a real manufacturer, not just a marketer. In addition to standard products, our design experience and factory engineering support means rapid response to your needs for application help as well as any requirements for customization.

The "Industry Standard"

• The OmniMount standard for hole center spacing has been adopted by major speaker manufacturers as well as our competitors. Without actually stating it, most of our competitors acknowledge that OmniMount is the industry standard for mounting speakers.

Communication and Customer Service

• We have digital and voice communications that support the coordination and efficiency of the entire business process from end-to-end... Sales... Customer Service... Scheduling... Production... Shipping... Technical support... Electronic Data Interchange.



OmniMount Systems, Inc.

The Pointe at South Mountain 8201 South 48th Street Phoenix, Arizona 85044-5355 Voice: 480.829.8000 Fax: 480.756.9000 email: hdqrs@omnimount.com



OMNIMOUNT® SYSTEMS

ARDWA