9444B

Anniversary Series Power Amplifiers



General Product Description

The **9444B** delivers 200 watts of continuous average power per channel into 8W or 300 watts into 4W over the full audio frequency range. In the bridge mode, the amplifier can deliver more than 600 watts at less than 0.01% THD.

Sixteen metal output transistors are utilized for a total device power dissipation of 4,000 watts. A dual speed fan is incorporated as an added reliability measure for the most thermally stressing situations. The massive 3/16 inch heatsink was specially engineered to minimize thermal gradients; as a result, the amplifier runs cooler enabling it to operate under more adverse environmental conditions without failure.

Each channel is independently protected against overtemperature, excessive output voltage, excessive phase shift, radio frequency interference, and shorted output terminals. The load is protected from startup/shutdown transients, subsonic signals, low ac line voltage, and DC faults.

The **9444B** has electronically balanced inputs and powered octal accessory sockets for plug-in transformers and electronic modules. The level controls and the bridge switch are mounted on the rear panel to reduce the risk of "accidental" changes. Two 70 volt output balancing transformers, models **15300** (300 watt) and **15600** (600 watt), are available as accessories.

Architects' and Engineers' Specifications

The dual channel power amplifier shall be of solid state design employing true complementary symmetry output circuitry with grounded collectors and capable of operating from either a 120 Vac or 240 Vac line at either 50 or 60 Hz. The amplifier shall contain sensing circuitry to provide protection against over-temperature, shorted output terminals, and radio frequency interference. The load shall be similarly protected against subsonic signals, startup/shutdown transients, and DC faults.

On the rear panel shall be a two position mode switch for selecting between the dual channel mode or the bridged single channel mode, and individual rotary input level controls. Input connections for each channel shall include a powered octal accessory socket for use with optional plug-in accessory modules, a 3-pin female XLR connector, and a barrier strip connector. Output terminals shall be beta barrier strip connector.

Front panel indicators shall include an illuminated power on/off indicator, individually illuminated clipping ("CLIP") indicators, and individually illuminated protection circuit activation ("PROTECT")



indicators. The only front panel control shall be the power on/ off switch.

The power amplifier shall meet the following performance criteria. Maximum input voltage: 7.75 V rms; Input sensitivity for rated output power into a 4 ohm load: 0.784 V rms; Rated **output power:** not less than 300 watts per channel into 4 ohms from 20 Hz to 20 kHz at less than 0.1% THD; not less than 200 watts per channel into 8 ohms from 20 Hz to 20 kHz at less than 0.1% THD; not less than 400 watts into 16 ohm bridged load from 20 Hz to 20 kHz at less than 0.1% THD; and not less than 600 watts into 8 ohm bridged load from 20 Hz to 20 kHz at less than 0.1% THD. Voltage gain in dual mode shall be 33 dB or greater. Hum and noise: at least 100 dB (A-wtd) below rated output power. Frequency response: 20 Hz to 20 kHz, +0/-1 dB or better at any power up to rated output power. Damping factor: greater than 200 at any frequency up to 1 kHz in dual mode with 8 ohm loads. Intermodulation distortion (SMPTE 4:1): less than 0.05%. Transient intermodulation distortion (DIM 100): less than 0.05%. Crosstalk: less than 75 dB below rated output power. Operating temperature range: up to 60°C (140°F) ambient. Dimensions: not larger than 5.25 inches in height by 19 inches in width and not deeper than 13 inches behind the mounting surface. The net weight shall not exceed 34 pounds.

Finish color shall be black. The chassis shall be rack mountable without the addition of any accessory mounting brackets. The chassis shall be fabricated of 16 GA steel with a 3/16 inch thick 5052 aluminum alloy front panel.

The dual channel power amplifier shall be the Electro-Voice® Model 9444B.



Output Devices:

Total number:	16 devices
Pdmax rating:	250 watts
Vceo:	250 volts DC
lc:	16 amps DC
Tjmax:	

Controls and Switches:

Front: Pow	er switch.
Rear Panel: Two input level controls, Mo	ode switch

Front Panel Indicators:

Power LED, two Clip LED (x2), Protect LED (x2)

Connections:

Input:	6 terminal barrier strip
	Female XLR (x2)
	. Octal accessory socket (x2), powered with +/-15 volts DC at 25 ma.
Output:	4 terminal barrier strip
Power:	8 ft, 3-wire, 16 GA power cord with NEMA 5-15 plug

Fuse Type:

Littlefuse Type 3AB 10A/250V Slo-Blo® 326-series ceramic cartridge body, or equivalent (for 120 Vac use)

AC Voltage Operating Range:

Operates from line voltages as low as 90 volts (at reduced output power assuming 120 V as nominal line voltage)

Operating Temperature Range: Up to 60°C (140°F) ambient.

Power Consumption and Heat Produced:

(Both channels operating in dual mode input signal at stated output power into		
Idle:	vatts/0.245	kBTU/hour
1/8th max midband power: 720 w	vatts/2.100	kBTU/hour
1/3rd max midband power: 1,068 w	vatts/2.702	kBTU/hour
Rated output power: 1,464 w	vatts/2.938	kBTU/hour
Max midband power: 1.680 w	vatts/2.873	kBTU/hour

Dimensions (Rear of rack ears to max depth):

Height:	5.25 inches (13.3 cm)
Width:	19 inches (48.3 cm)
Depth: (Behind mounting surface.).	13 inches (33 cm)
Net Weight:	34 lbs (15.5 kg)
Shipping Weight:	42 lbs (19.1 kg)
Color:	Black

Enclosure:

Rack mount chassis, 16 GA steel, 3/16 inch 5052 aluminum alloy front panel.

Design and Performance Approvals:

Meets the requirements of UL Standard 813 and CSA C22.2 Standard #1.

Electro-Voice® continually strives to improve products and performance. Therefore, the specifications are subject to change without notice.

Slo-Blo® is a registered trademark of Littlefuse, Inc.

anodized heatsink

Output Topology: True complementary symmetry with grounded collectors. (Better heat transfer because no mica

Dual mode: Each channel Unbalanced Bridge mode: Balanced

temperature.

Thermostatically controlled dual speed fan. Approximately 50 CFM at low speed and 100 CFM at high speed. Ball bearing fan has minimum life rating of 50,000 hours at 25°C ambient

Fan:

insulators are used.

Output Type:

Continuous Rated Output Power to Subwoofer: (20 Hz - 1 kHz @ < 0.1% THD)
Dual mode, 4 ohms:
Maximum Midband Output Power:
(Ref. 1 kHz, 1% THD, @ 120 volts ac line voltage) Dual mode, 4 ohms:
(Ref. 1 kHz, 1% THD, @ 108 volts ac (10% sag)) Dual mode, 4 ohms:
(Ref. 1 kHz, 1% THD, @ 100 volts ac (17% sag)) Dual mode, 4 ohms: >230 watts/ch Bridge mode, 8 ohms: >460 watts Dual mode, 8 ohms: >175 watts/ch Bridge mode, 16 ohms: >350 watts
Headroom (Before clip):
Frequency Response:
Power Bandwidth:
Voltage Gain: (Ref. 1 kHz)
Dual mode, 4 or 8 ohms:
Input Sensitivity for Rated Output Power: (Ref. 1 kHz, ±0.15 dB) Dual mode, 4 ohms:

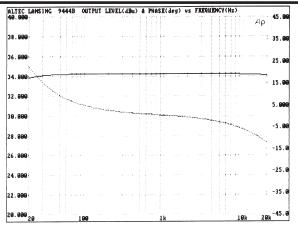


Figure 1. LEVEL (dBu) & Phase (deg) vs Frequency (Hz)

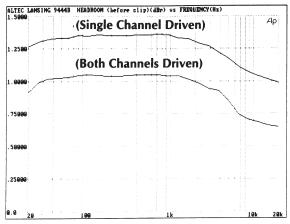


Figure 3. Headroom LEVEL (dBu) vs Frequency (Hz)

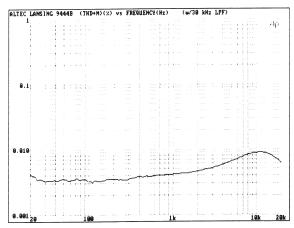


Figure 5. (THD+N) vs Frequency (Hz)

12000 Portland Ave South, Burnsville, MN 55337, Phone; 952-884-4051, FAX; 952-884-0043

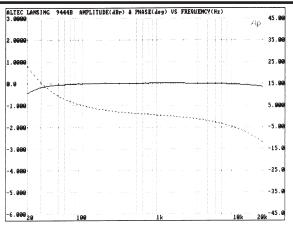


Figure 2. LEVEL (dBr) & Phase (deg) vs Frequency (Hz)

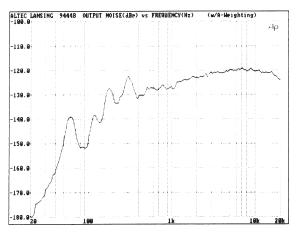


Figure 4. A-weighted Noise (dBr) vs Frequency (Hz)

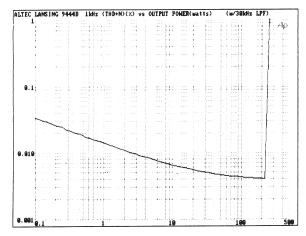


Figure 6. 1 kHz (THD+N) (%) vs Output Power (W)

Canada 705 Progress Avenue, Unit 46, Scarborough, Ontario, Canada, M1H2X1, Phone: 416-431-4975, 800-881-1685, FAX: 416-431-4588 Switzerlar Keltenstrasse 11, CH-2563 IPSACH, Switzerland, Phone: 41/32-331-6833. FAX: 41/32-331-1221 Hirschberger Ring 45, D94315, Straubing, Germany, Phone: 49 9421-706 392, FAX: 49 9421-706 287
Parc de Courcerin, Alle Lech Walesa, Lognes, 77185 Marne La Vallee, France, Phone: 33/1-6480-0090, FAX: 33/1-6480-4538 Germany France Australia Unit 23, Block C, Slough Business Park, Slough Avenue, Silverwater, N.S.W. 2128, Australia, Phone: 61/2-9648-3455, FAX: 61/2-9648-5585 Unit E & F, 21/F, Luk Hop Industrial Bidg., 8 Luk Hop St., San PO Kong, Kowloon, Hong Kong, Phone: 852-2351-3628, FAX: 852-2351-3329 2-5-60 Izumi, Suginami-ku, Tokyo, Japan 168, Phone: 81-3-3325-7900, FAX:81-3-3325-7789 Hong Kong Japan Singapor 3015A Ubi Rd 1, 05-10, Kampong Ubi Industrial Estate, Singapore 408705, Phone: 65-746-8760, FAX: 65-746-1206 Av. Parque Chapultenec #66-201, Col. El. Parque Edo, Mex. 53390, Phone: (52) 5358-5434, FAX: (52) 5358-5588 Mexico 4, The Willows Centre, Willow Lane, Mitcham, Surrey CR4 4NX, UK, Phone: 44 181 640 9600, FAX: 44 181 646 7084 12000 Portland Ave South, Burnsville, MN 55337, Phone: 952-887-7424, FAX: 952-887-9212 12000 Portland Ave South, Burnsville, MN 55337, Phone: 952-887-7491, FAX: 952-887-9212

www.electrovoice.com • Telex Communications, Inc. • www.telex.com



For customer orders, contact the Customer Service department at 800/392-3497 Fax: 800/955-6831 For warranty repair or service information, contact the Service Repair department at 800/685-2606 For technical assistance, contact Technical Support at 866/78 AUDIO Please refer to the Engineering Data Sheet for warranty information. Specifications subject to change without notice.

USA